NEW COLLEGE LANARKSHIRE

Regional Financial Statements

Year Ended: 31st July 2020





Regional Financial Statements for the Year Ended 31st July 2020

Contents

	<u>Page</u>
Performance Report	
Overview and Introduction	3
Performance Analysis	4
Human Resources Performance	18
Financial Performance	18
Environmental Sustainability	21
Accountability Report	
Corporate Governance Report	23
Board of Management Report	23
Statement of the Board of Management's Responsibilities	33
Statement of Corporate Governance and Internal Control	34
Remuneration and Staff Report	37
Independent Auditor's Report	45
Financial Statements	
Consolidated Statement of Comprehensive Income and Expenditure	49
Consolidated Statement of Changes in Reserves	50
Consolidated Balance Sheet	51
Consolidated Statement of Cash Flows	52
Notes to the Financial Statements	53

Regional Financial Statements for the Year Ended 31st July 2020

PERFORMANCE REPORT

Overview and Introduction

Following the requirements of Financial Reporting Standard 102 (FRS102) and the powers enshrined in the Lanarkshire Colleges Order 2014, Regional Financial Statements are required to be prepared by New College Lanarkshire, being the Regional Strategic Body (RSB) for Lanarkshire. Under the Order and determination of accounting standards, the RSB deemed it had the power to control the assigned College (South Lanarkshire College) during the year to 31st July 2020 triggering the requirement for consolidated Regional Financial Statements under FRS102. The Financial Statements also require the consolidation of Amcol Scotland Limited, a provider of Nursery Education and being a 100% subsidiary of New College Lanarkshire. In these Financial Statements the "College" heading refers to New College Lanarkshire and the "Region" heading refers to consolidated figures for New College Lanarkshire, South Lanarkshire College and Amcol Scotland Limited.

The Board of Management thereby presents its audited Regional Financial Statements for the year ended 31st July 2020. The Financial Statements consists of the Annual Report and Accounts. The Annual Report consists of a Performance Report, an Accountability Report and where relevant, a Parliamentary Accountability Report. The Statements have been prepared in accordance with the Government Financial Reporting Manual (FReM), the Scottish Public Finance Manual (SPFM) and the Statement of Recommended Practice for Further and Higher Education (SORP). The SORP was issued in March 2014 and is effective for accounting periods beginning on or after 1st January 2015. The SORP reflects the changes to UK Generally Accepted Accounting Practices (GAAP) following the issuing of FRS 100, 101 and 102.

The Overview section sets the context, background and environment in which the RSB operates. This aids alignment between the Accountability and Performance sections of the Financial Statements.

Legal Status

In 1992, Parliament enacted the Further and Higher Education (Scotland) Act, which resulted in 43 Colleges of Further Education being taken out of Local Authority control and becoming self-governing Further Education Colleges. The control of the Colleges passed to the Boards of Management with the Principals as Chief Executives.

On 1st June 1999, the Scottish Parliament established the Scottish Further Education Funding Council (SFEFC), who assumed direct control over the funding and strategic direction of the Further Education College sector. Under the Further and Higher Education (Scotland) Act 2005 the SFEFC was dissolved, becoming the Scottish Further and Higher Education Funding Council by merging with the equivalent Higher Education Funding Body. The Scottish Funding Council (SFC) is the abbreviated body.

On 7th August 2013, the Post-16 Education (Scotland) Act 2013 provided the legislative structure to support the regionalisation of the College sector, including the creation of regional strategic bodies and boards in the three multi-College regions. On 1st October 2014, New College Lanarkshire was designated the RSB for Lanarkshire and South Lanarkshire College was assigned to New College Lanarkshire. From that date, the New College Lanarkshire Board (the Lanarkshire Board) assumed all of the responsibilities of the RSB for the region. In a letter dated 7th July 2016, the SFC confirmed that New College Lanarkshire, as the RSB, would be the single fundable body for Lanarkshire from 1st August 2016 and consequently receive all the SFC funding directly for the region. The College Board of Management, the Lanarkshire Board, would in turn be responsible for the distribution of SFC funding to South Lanarkshire College as the assigned College.

Regional Financial Statements for the Year Ended 31st July 2020

PERFORMANCE REPORT (Continued)

Legal Status (Continued)

In October 2010, the UK Office for National Statistics (ONS) reclassified incorporated Further Education Colleges throughout the UK so that they would be treated as part of central government for financial budgeting and reporting purposes. ONS reclassification of incorporated Scottish Colleges as central government entities became effective from 1st April 2014.

The Region consists of three registered charities, New College Lanarkshire (SC021206), South Lanarkshire College (SC021181), and Amcol Scotland Limited (SC039758). All are recognised by the Office of the Scottish Charity Regulator (OSCR) and bound by the Charities and Trustee Investment (Scotland) Act 2005. A copy of the audited financial statements for South Lanarkshire College may be found on their website, and for Amcol Scotland Limited, audited financial statements are available from Companies House.

Performance Analysis

Our Strategies and Purpose

Our Regional Strategy seeks to grow the supply of skills in support of developing our regional and national economy and to develop and grow ethical opportunities in education internationally. It also drives skills development to satisfy the need for higher-level qualifications by re-profiling and expanding our HE provision. Central to this are our Colleges' commitment to Science, Technology, Engineering and Mathematics (STEM) development strategies that direct a partnership approach with industry and business that will strive to ensure the supply of a skilled, knowledgeable and work ready workforce. We continue to invest in vocational areas where there is identified demand. In the Lanarkshire region a number of initiatives have been developed to promote effective employer engagement. The development of an Apprenticeship Strategy and related Foundation Apprenticeship (FA), Modern Apprenticeship (MA) and Graduate Apprenticeship (GA) frameworks ensures that the Colleges, using their expertise and knowledge of local industry are in a position to assist employers with a cost effective approach when delivering Apprenticeship training.

Skills provision that meets the occupational requirement for our region is continually evaluated and reviewed as part of our Regional Outcome Agreement (ROA) process. This culmination of a continuous curriculum and service review encompasses regional and national monitoring, evaluation and planning.

We aim to address the provision of skills within our strategy but in particular through our Senior Phase Vocational Pathways (SPVP) and STEM development strategies and through specialist vocational provision, the overwhelming majority of which is delivered in consultation and partnership with employers, local authorities, and universities. Hosting STEM-focussed school events has been a highly successful approach in raising awareness of STEM development approaches. Skills development for employability and customer-focussed skills continues to grow within our vocational specific programmes and as part of our "employability" and "workforce development" programmes that intend to meet strong demand from customer service sectors. The highest employment opportunities for the future are within Construction and Health and Care. Demographic changes, potential reduction in the current care workforce, an increasing demand for skilled non-registered health care workers, alongside a continuing need for health professionals, and a national need for the expansion of Childcare ensures our focus on continuing innovation and the high proportion of delivery in Health, Care and Early Learning and Childcare.

Regional Financial Statements for the Year Ended 31st July 2020

PERFORMANCE REPORT (Continued)

Performance Analysis (Continued)

Our Strategies and Purpose (Continued)

The Colleges continue to address the needs of those disadvantaged in the labour market and serve some of the most affected areas in the country. For example, within North Lanarkshire, 13.6% of North Lanarkshire's working age population (aged 16 to 64) have no formal qualifications (2017), and 18.1% of adults aged 16-64 held low or no qualifications (SCQF Level 4 and below), which is the lowest of all local authorities. The Scottish average for adults with no formal qualifications is 8.7%. One approach taken to ensure access for people from a range of backgrounds is to deliver training via the Flexible Workforce Development Fund, which facilitates the Colleges supporting employers to access flexible training, based upon their needs as well as signposting employers to where they can access additional support or training.

Tackling gender imbalance within certain College/Modern Apprenticeship subjects will become an even more intense regional focus. Many of these imbalances have persisted over time but much is being done and more will be done to break perceived stereotypes by working proactively in partnership with schools, pupils, parents, industry and our local communities.

Underpinning all of this ambition are measures to ensure the best opportunities for all our learners by committing to significantly reduce withdrawals from our programmes and to increase the numbers of learners achieving recognised qualifications across all underperforming areas.

We are passionate about what we do and we will continue our drive to foster ambition, creativity and innovation in pursuing excellence, equity and impact.

Vision

The Lanarkshire Colleges aim to be Scotland's leading provider of College education and training, recognised for their achievements in empowering people and enriching lives through learning.

Purpose

To ensure learners are well prepared for the future by providing innovative, high quality, relevant learning for careers, life and success; and to support the people, business, economy and sustainable development of Scotland.

Strategic Priorities

- 1. Inspirational Learner Journey: Empower people and enrich lives through learning.
- 2. Develop & Nurture: Innovate and grow together to realise ambition.
- 3. Effective & Efficient: Intensify the drive for excellence, equity and socio-economic impact.
- 4. Strong & Sustainable: Provide financial security, value for money and a sustainable built environment.

Regional Financial Statements for the Year Ended 31st July 2020

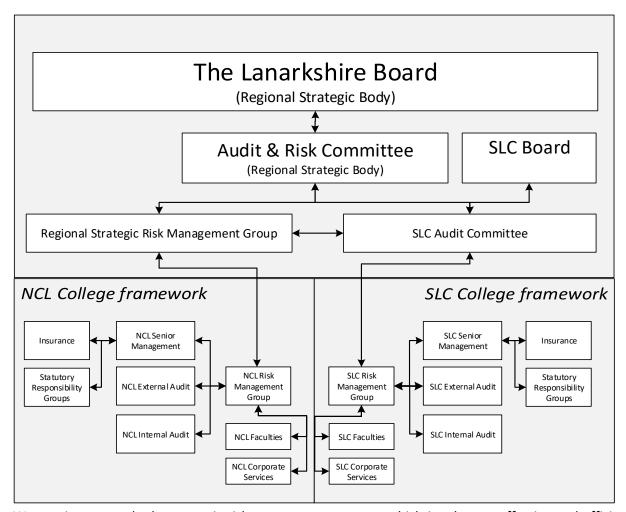
PERFORMANCE REPORT (Continued)

Performance Analysis (Continued)

Principal Risks Affecting the Region

The Lanarkshire regional risk management strategy is to adopt best practices in identification, evaluation and cost effective control of risks to ensure that they are eliminated or reduced to an acceptable level within the available funding. It is accepted that some risks will always exist and will never be eliminated.

Regional Risk Management Organisational and Reporting Structure:



We continue to embed a strategic risk management process which is relevant, effective and efficient, and reflects organisational need and cultivates an organisational culture which treats risk management as a real time and dynamic process.

Risk is managed at three main levels - Regional strategic risk; College institutional risk; and operational/project risk. Escalation of risks between these levels is facilitated through the Lanarkshire Regional Strategic Risk Management Framework as shown. Communication of requirements, development and change is actioned by the Regional Strategic Risk Management Group (RSRMG) under the direction of the Regional Strategic Body (The Lanarkshire Board). Roles, responsibilities, communication and reporting with respect to the RSB, Senior Management Teams, the RSRMG and staff are clearly set out within the Lanarkshire Regional Strategic Risk Management Framework. The RSRMG reports to the RSB through its Audit & Risk Committee.

Regional Financial Statements for the Year Ended 31st July 2020

PERFORMANCE REPORT (Continued)

Performance Analysis (Continued)

Regional Risk Management Organisational and Reporting Structure: (Continued)

Residual Risks Graded High or Very High at Year-End:

Finance:

- Unable to maintain operating budget while delivering high quality, relevant and responsive education.
- Inability to secure appropriate levels of funding to respond to operational and strategic priorities.
- Failure to manage budgets, processes and controls appropriately.

Change:

• Inability to maintain quality standards.

Environmental:

- Failure of the external cladding system at the Motherwell Campus of NCL due to defects.
- Disruption to College business due to COVID-19 pandemic.

Student Experience:

• Failure to maintain and improve learner retention and achievement.

*** In addition to the above, the Audit & Risk Committee designated Brexit as a "Risk Under Observation."

Regional Financial Statements for the Year Ended 31st July 2020

PERFORMANCE REPORT (Continued)

Performance Analysis (Continued)

Chief Officer's Statement on Performance

In this my first year as Chief Officer as well as being the first year of the new Chair, I can report that we remain motivated and directed by our responsibilities as a publicly funded body, committed to meeting national priorities, as well as the needs and requirements of employers, stakeholders and the communities in the Region we serve. The focus of our endeavour is shaped by the four priorities for sustainable growth identified within the Scottish Government's Economic Strategy: Investment, Innovation, Internationalisation and Inclusive Growth.

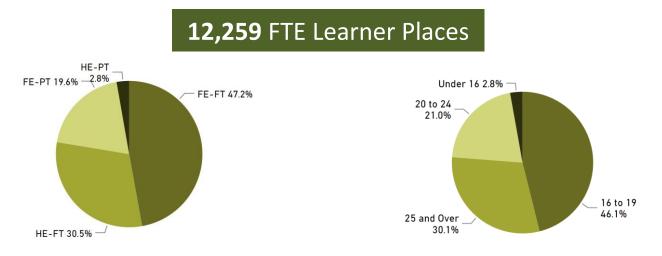
The Colleges' performance is evidenced by the volume of learner activity provided; the proportion of those learners completing their programme of study; the proportion of those learners achieving a successful outcome; the quality of the learning and teaching provided; the financial performance in support of delivery and the flexibility of our staff to meet the changes in curriculum delivery and demand.

Despite the significant turbulence that emerged as a result of the COVID-19 pandemic, for the year ended 31st July 2020, the Regional Body has delivered positively as demonstrated by meeting its funded credit target, by maintaining an underlying operating surplus and by continuing to improve outcomes for students across the Lanarkshire Region.

We are proud to note the exceptional achievements of our students, as demonstrated by their outstanding successes in an array of competitions and awards at both national and international levels. These successes are testament to the exceptional ability of our students, (many of whom are drawn from areas where deprivation levels are above the Scottish average), and the expertise and dedication of our members of staff. Looking to the future, it is clear that the detrimental economic and social impact of the COVID-19 pandemic will continue to be far-reaching and profound. These highly disruptive factors, coupled with an already challenging fiscal environment and the uncertainties of the post-BREXIT era, will place a significant and considerable strain upon the operational and financial sustainability of the Region next year and beyond.

Learning and Teaching Performance

In respect of the volume of learner activity provided, the Colleges achieved their SFC core funded target by delivering 127,245 Credits by NCL and 44,669 Credits by SLC, totalling 171,914 SFC funding Credits (the SFC's unit of measure for learner activity) which was 1,036 SFC funding Credits over the target of 170,878. They also delivered an additional 6,163 ESF Credits by NCL and 5,808 ESF Credits by SLC, totalling 11,971 ESF - SFC funding Credits against a target of 11,971. The Colleges provided places for 12,259 Full-time Equivalent (FTE) learners.



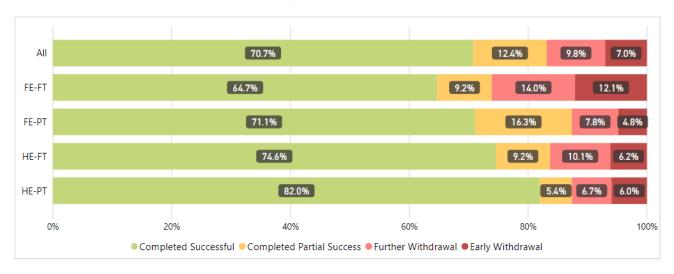
Regional Financial Statements for the Year Ended 31st July 2020

PERFORMANCE REPORT (Continued)

Performance Analysis (Continued)

Learning and Teaching Performance (Continued)

Lanarkshire Region Key Performance Indicators



83.1% of all learners complete their programme of study with 70.7% of all learners achieving their programme aim. FEFT, being the largest proportion of our provision, sees 73.9% of learners complete their programme of study with 64.7% of learners achieving their programme aim. Strategies to improve student retention have been successful, with student withdrawal rates overall lower than the previous year. However, the COVID-19 pandemic impacted negatively on success rates, particularly in vocational subject areas where continued delivery and assessment of practical skills proved extremely challenging. Frameworks and strategies continue to embed themselves, supported by a consistent vision and shared culture and determination to deliver an improvement in performance for the future. (Tabulated and charted figures above are subject to rounding).

"How Good Is Our College?" (HGIOC) is the current quality framework published by Education Scotland in December 2016, which replaced the previous arrangements that reviewed Colleges as part of a four-year cycle of external review, with the second report being published in February 2019. Progress visits were planned for session 2019/20. The South Lanarkshire College visit took place as planned with good progress made, however due to the COVID-19 related suspension of face to face teaching from March 2020, the visit to New College Lanarkshire did not take place as scheduled. Despite this, ongoing dialogue with Education Scotland was maintained with sharing of resources to enhance learning and teaching, as well as ensuring effective arrangements to maintain and enhance the quality of its provision and outcomes for learners.

Independent evaluation by Education Scotland, as well as various awarding bodies, of both Colleges clearly supports the view of organisations that have high quality learning and teaching at their heart. This is maintained and enhanced by the large number of partnerships, including a number of Universities, including international Universities, our three local authorities, small, medium and large organisations, such as the NHS and Energy Skills Partnership, through local and national companies, and through charitable bodies.

Regional Financial Statements for the Year Ended 31st July 2020

PERFORMANCE REPORT (Continued)

Performance Analysis (Continued)

Learning and Teaching Performance (Continued)

A large number of students from various subject areas had been planned to engage in Erasmus projects, giving work placements in European destinations to enhance their skills and knowledge, but did not take place due to the pandemic. Likewise, work placements were finished earlier than planned as was vocational activity undertaken with schools. Some subject areas were able to maintain guest speakers, utilising digital media for class discussions and workshops.

Despite the considerable challenges that have been addressed and ones that lie ahead, the ambition remains to continue to build upon the overall success that has been achieved over the recent period.

Delivery Performance

The Colleges outlined their contribution to delivering key Scottish Government priorities and strategies within the Lanarkshire Regional Outcome Agreement with the Scottish Funding Council (SFC).

The Colleges' performance with respect to delivery is primarily analysed through the following indicators: The volume of learner activity provided; the proportion of those learners completing their programme of study; the proportion of those learners achieving a successful outcome; and the quality of the learning and teaching provided. For a fuller analysis we look at these parameters in a wider context. Nationally the SFC's 19 current outcome agreement national measures; institutionally through the four priority KPIs within the SFC's outcome agreement national measures. (Full definitions are available in the SFC's guidance – Annex B http://www.sfc.ac.uk/web/FILES/guidance_sfcgd202019/SFCGD202019 Annex B technical guidance.pdf and independently through Education Scotland and the SFC's independent review and endorsement.

Four priority KPIs published by the SFC:

- outcomes for Further Education student enrolments on full-time recognised qualifications;
- outcomes for Higher Education student enrolments on full-time recognised qualifications;
- outcomes for Further Education student enrolments on part-time recognised qualifications; and
- outcomes for Higher Education student enrolments on part-time recognised qualifications.

Education Scotland's HGIOC framework is actioned in partnership with HM Inspectors of Education and seeks to endorse each College's evaluative report on behalf of and in partnership with the Scottish Funding Council. This provides independent endorsement of the evaluation of:

- overall performance;
- learner progress and outcomes;
- learning and teaching processes;
- learner engagement; and
- leadership, quality and culture.

Regional Financial Statements for the Year Ended 31st July 2020

PERFORMANCE REPORT (Continued)

Performance Analysis (Continued)

Key Priority National Measures – Analysis

SFC funded Credits delivered in AY 2019/2020;

The Colleges achieved their SFC core funded target by delivering 171,914 SFC funding Credits (the SFC's unit of measure for learner activity), 1,036 SFC funding Credits over the target of 170,878. They also delivered an additional 11,971 ESF - SFC funding Credits against a target of 11,971. The Colleges provided places for 12,259 Full-Time Equivalent learners.

Source: SFC's Further Education Statistics (FES)

Volume and proportion of the SFC funded Credits delivered to learners in the 10% most deprived postcode areas (SIMD 10) in AY 2019/2020;

Figures based on National Records of Scotland (NRS) 2019 mid-year estimates show the proportion of population from the 10% most deprived postcode areas (SIMD 10) to be 12.3% for North Lanarkshire and 9.5% for South Lanarkshire.

The Lanarkshire Colleges delivered 18.3% in AY 2017/2018; 18.3% in AY 2018/2019; and 18.5% in AY 2019/2020; of all the SFC funded learner activity to learners from the 10% most deprived postcode areas (SIMD 10) in Lanarkshire. For AY 2019/2020, NCL delivered 18.7% and SLC delivered 17.7% of activity to learners from these postcode areas.

Consistently delivering these high levels of engagement with learners who live in areas of deprivation is testament to both Colleges' investment in supporting and delivering on the Scottish Government's Access and Inclusion agenda.

Source: SFC's Further Education Statistics (FES) & National Records of Scotland (NRS)

Proportion of enrolled students successfully achieving a recognised qualification in AY 2019/2020;

70.7% of all Regional Learners achieved a recognised qualification in AY 2019/2020.

In Scotland as a whole, the proportion of Further Education Full-Time (FEFT) learners successfully achieving a recognised qualification over the last six years has seen a decrease from 65.9% to 65.2%. The proportion of Higher Education Full-Time (HEFT) learners successfully achieving a recognised qualification over the last six years has decreased from 71.4% to 69.8%.

For AY 2019/2020 the combined Lanarkshire regional proportion of FEFT success is 64.7%, which is marginally below the broad national parameters. However, for HEFT the combined success rate for Lanarkshire is 74.6%, which exceeds historic national figures.

Regional Financial Statements for the Year Ended 31st July 2020

PERFORMANCE REPORT (Continued)

Performance Analysis (Continued)

Proportion of enrolled students successfully achieving a recognised qualification in AY 2019/2020; (Continued)

Factors including high numbers of early withdrawals, which result in lower achievement statistics, have been significantly influenced by the continued development of ever more flexible learner pathways (more flexibility provides more choice, more options and thus more movement of students); and an open and flexible application and enrolment process that can result in movement of students between Colleges or into employment/training. COVID-19 has also meant a high number of deferred students being resulted in the next academic year, which has reduced the overall volume of students in-year who could have potentially achieved their qualification successfully. This is why the indicators relating to successfully achieving a recognised qualification must be considered in parallel with figures representing other successful outcomes such as the number and proportion of full-time College qualifiers in work, training and/or further study 3-6 months after qualifying.

Lanarkshire's Colleges are committed to making changes to ensure they optimise positive outcomes and the drive towards improving both retention and achievement are high priority strategic objectives which percolate through all operational, business and action planning for AY 2019/2020 and beyond.

Source: SFC's Further Education Statistics (FES)

The number and proportion of successful learners who have achieved HNC or HND qualifications articulating to degree level courses with advanced standing in AY 2017/2018 (most current data available as of October 2020);

Lanarkshire Colleges have supported an increasing number of learners who have achieved HNC or HND qualifications articulating to degree level courses with advanced standing from 292 learners in AY 2016/2017 to 330 learners In AY 2017/2018 equating to a 13.0% increase on the previous year. Proportionately this is clearly a very positive and a significant contribution to this Scottish Government aspiration. Again, this is a very positive reflection of the Colleges' investment in supporting and delivering on the Scottish Government's advanced standing articulation ambitions.

Source: SFC's National Articulation Database. Statistics for AY 2018/19 and 2019/20 were unavailable at the time of publication.

The number and proportion of full-time College qualifiers in work, training and/or further study 3-6 months after qualifying:

College positive/negative Split for Confirmed Destinations				
	Counts		Percentage	
	Positive v. Negative: confirmed destinations by Region		Positive v. Negative: confirmed destinations	
	Positive	Negative	Positive	Negative
Lanarkshire Region	5,206	317	94.3%	5.7%
National	43,407	2,113	95.4%	4.6%

Source: SFC's College Leaver Destinations 2017/2018. Statistics for AY 2018/19 were unavailable at the time of publication.

Regional Financial Statements for the Year Ended 31st July 2020

PERFORMANCE REPORT (Continued)

Performance Analysis (Continued)

As discussed earlier under Proportion of enrolled students successfully achieving a recognised qualification in AY 2019/2020, this destination data must be considered in parallel to gain appropriate understanding of performance against Scottish Government outcomes and ambition.

94.3% of learners who leave Lanarkshire's Colleges with their chosen qualification move on to further study or employment. This is marginally below the national average by 1.1%. This confirms that the teaching and learning in our Colleges contributes significantly to the success of individuals and the economy.

SFC's Four Priority College Key Performance Indicators - Analysis

The proportion of our learner activity from most to least follows Further Education Full-Time (FEFT); Higher Education Full-Time (HEFT); Further Education Part-Time (FEPT); and Higher Education Part-Time (HEPT).

Outcomes for Further Education student enrolments on full-time recognised qualifications

FEFT performance has declined marginally for 2019/2020. Success rates dropped by 0.5% to 64.7% for 2019/2020, due to the increase in partial success rates to 9.2%. The increase in early withdrawal rates were countered by the improvement to further withdrawal rates. The Lanarkshire Colleges have set out strategies and frameworks to prioritise improving FEFT performance.

Early Withdrawal **Further Withdrawal** ► Lanarkshire Region · · • · · Scotland Lanarkshire Region -- • Scotland -8% -8.7% -8.7% -15% -9% -9.0% -16.0% -16.0% -16% -10% -16.1% -11.2% -11% -11.6% -12% -18% -12.1% -13% 2017-2018 2018-2019 2019-2020 2017-2018 2018-2019 2019-2020 Session Session **Partial Success** Success Lanarkshire Region ···· Scotland ╾ Lanarkshire Region · · • · · Scotland 11% 66.1% 10.1% 10.1% 66% 10% 9.2% 65.1% 9% 65% 65.2% 8.8% 64.7% 64% 6% 2017-2018 2018-2019 2019-2020 2017-2018 2018-2019 2019-2020 Session Session

FE Full-Time Performance

Regional Financial Statements for the Year Ended 31st July 2020

PERFORMANCE REPORT (Continued)

Performance Analysis (Continued)

Delivery Performance (Continued)

Outcomes for Higher Education student enrolments on full-time recognised qualifications

HEFT shows an improvement in performance for 2019/2020, reaching its highest level in three years. Success rates have increased to 74.6% in 2019/2020, up by 5.4% on the previous year and surpassing the national average of 69.8%. Early withdrawal rates increased slightly by 0.6%, however further withdrawal decreased significantly by 4.5%. Frameworks and strategies are in place to target learner withdrawal and achievement, which are clearly delivering a positive change for success rates.

HE Full-Time Performance



Regional Financial Statements for the Year Ended 31st July 2020

7.6%

2018-2019

Session

2017-2018

PERFORMANCE REPORT (Continued)

Performance Analysis (Continued)

Delivery Performance (Continued)

Outcomes for Further Education student enrolments on part-time recognised qualifications

FEPT performance shows a negative trend. Success rates are at the lowest levels in three years, reducing to 71.1%. Early withdrawal rates have maintained at 4.8% and further withdrawal rates increased by 0.4%, however partial success rates increased significantly by 8.7%. The Lanarkshire Colleges have set out strategies and frameworks to prioritise improving FEPT performance.

Further Withdrawal Early Withdrawal Lanarkshire Region -- • · · · Scotland - Lanarkshire Region - - - Scotland -3% -6% -6.1% -3.3% -4% -7% -7.4% -4.8% -5% -8% -4.8% -7.8% -6% -9% 2017-2018 2018-2019 2019-2020 2017-2018 2018-2019 2019-2020 Session Session Partial Success Success Lanarkshire Region ... Scotland Lanarkshire Region -- -- Scotland 16.3% 80.2% 80% 15% 11.0% 75% 10% 11.0%

FE Part-time Performance

70%

2017-2018

2018-2019

Session

2019-2020

2019-2020

Regional Financial Statements for the Year Ended 31st July 2020

PERFORMANCE REPORT (Continued)

Performance Analysis (Continued)

Delivery Performance (Continued)

Outcomes for Higher Education student enrolments on part-time recognised qualifications

HEPT performance shows a positive trend. Early withdrawal rates have marginally reduced in 2019/2020 by 0.1%, however further withdrawal rates have improved by 1.8%. Partial success decreased by 2.9%. The change in performance resulted in an increase in success rates of 4.6% and above the national average success rate.

HE Part-time Performance



Regional Financial Statements for the Year Ended 31st July 2020

PERFORMANCE REPORT (Continued)

Performance Analysis (Continued)

Delivery Performance (Continued)

Education Scotland's endorsement of College evaluation by HM Inspectors of Education on behalf of the Scottish Funding Council - Analysis

Review process

Until 2016 HM Inspectors of Education undertook an independent review of the quality of provision in Scotland's Colleges on behalf of the Scottish Further and Higher Education Funding Council (SFC) under a service level agreement between the Council and Education Scotland. External review teams included HM Inspectors, Associate Assessors and a student team member. Both Colleges were part of separate external reviews by Education Scotland during this period and were found to have effective arrangements to maintain and enhance the quality of their provision and outcomes for learners and other stakeholders. These judgments meant that, in relation to quality assurance and enhancement, the Colleges were well led, had sufficiently robust arrangements to address any identified minor weaknesses, and were likely to continue to improve the quality of their services for learners and other stakeholders.

This process has now been replaced with a new evaluation framework known as "How Good is Our College" (HGIOC) which is "designed to support and enable Colleges to evaluate the quality of provision and services alongside reporting on progress in relation to outcome agreements. The framework aligns with a suite of Education Scotland quality improvement frameworks to support external stakeholders to engage with Colleges to review and enhance the quality of provision and services". How Good Is Our College First Edition, Education Scotland, 2016.

Both Lanarkshire Colleges have now engaged in this framework reflecting on our performance across AY 2019/2020. Each College completed the evaluation process and have been endorsed by both Education Scotland and the Scottish Funding Council. A short life working group has been established to help shape and inform the Evaluative Report and Enhancement Plan (EREP) reporting arrangements and this will direct how the Colleges proceed.

Regarding the 19 SFC Regional Outcome Agreement (ROA) National Measures:

- Within the Lanarkshire region, SFC funded Credits and SFC/ESF match funded credits were fully delivered to target;
- The proportion of the SFC funded Credits delivered to learners in the most deprived 10% postcode areas (SIMD 10) remains above the levels identified within the National Records of Scotland (NRS) 2018 mid-year estimates;
- The proportion of HE enrolled students successfully achieving a recognised qualification has increased;
- The number and proportion of successful learners who have achieved HNC or HND qualifications articulating to degree level courses with advanced standing has continued to improve;
- The percentage of students overall, satisfied with their College experience has increased.

Regional Financial Statements for the Year Ended 31st July 2020

PERFORMANCE REPORT (Continued)

Performance Analysis (Continued)

Delivery Performance (Continued)

Review Process (Continued)

The four priority KPIs published by the SFC involving outcomes for FE and HE, part-time and full-time activity shows that the strategies and frameworks to improve performance have been successful. It emphasises our need to continue to improve some areas of delivery, particularly in the area of programme successful completion rates against the national average.

Human Resources Performance

During the year, the Colleges undertook various initiatives to ensure that staff have the skills and flexibility required to meet changing demands. Additionally, the Colleges continued to promote positive staff/management relations through a partnership approach.

The Colleges continued to ensure that sufficient resource was allocated to staff development for both academic and support areas. Throughout the period of these Financial Statements, College staff undertook a range of internal, external, professional and academic staff development activities to ensure that our staff group continue to have the up-to-date skills, knowledge and experience to deliver a positive learner experience across a broad range of curriculum and support functions. In addition, Workforce Planning remains an integral part of the HR strategic focus with recognition given to Audit Scotland commentary around "Scotland's Public Sector Workforce".

An expanded review of Human Resources Performance sits within the Accountability Report under the Remuneration and Staff Report.

Financial Performance

As guided by ONS reclassification, the Regional Strategic Body will look to break even, maintain permitted cash and working capital balances whilst aligning resources to ensure that the Colleges fulfil their Vision and Values. Surpluses will be transferred, after meeting any loan obligations, to the respective Arm's Length Foundations as appropriate. Financial Sustainability underpins all aspects of the Colleges' Strategies. A Lanarkshire Region Business Plan 2018/2023 was submitted to the SFC on 28th September 2018.

In the year to 31st July 2020, Amcol Scotland Limited made a surplus of £148k before other gains and losses on a turnover of £2,887k net of intercompany transactions. Amcol's underlying operating surplus was £183k (2018/2019 £51k deficit). South Lanarkshire College made a deficit of £661k before other gains and losses on a turnover of £18,045k net of intercompany transactions. South Lanarkshire College's underlying operating surplus was £316k (2018/2019 £1,170k).

In the year to 31st July 2020, the Regional Strategic Body generated an underlying operating surplus of £337k, 0.4% of Total Expenditure (2018/2019 – surplus of £1,494k, 2.0% of Total Expenditure), as detailed overleaf.

Regional Financial Statements for the Year Ended 31st July 2020

PERFORMANCE REPORT (Continued)

Financial Performance (Continued)

Underlying Operating Position

	Region 2020 £'000	College 2020 £'000	Restated Region 2019 £'000	Restated College 2019 £'000
(Deficit) before other gains and losses	(5,036)	(4,523)	(1,179)	(1,316)
Add back:				
 Depreciation (net of deferred capital grant release) 	1,884	1,605	1,955	1,680
 Impairment of Assets on Revaluation 	-	-	-	-
 Pension Adjustment – FRS102 Staff Cost Adjustment 	3,078	2,428	3,076	2,435
 Pension Adjustment – Net Interest Cost 	360	283	178	131
- Non-cash early retirement adjustments	51	45	64	45
Deduct:				
 Non-Government capital grants 	-	-	-	-
 Revenue funding allocated to loan repayments (from Cash Budget for Priorities) 	-	-	-	-
 Exceptional re-structuring cost - Strategic Grant 	-	-	(2,600)	(2,600)
Underlying operating surplus (deficit)	337	(162)	1,494	375
% of Total Expenditure	0.4%	-0.3%	2.0%	0.7%

The College (NCL) plus its direct subsidiary Amcol made a combined Underlying Operating Surplus of £21k (2018/2019 £324k).

Review of Regional Cash Budget for Priorities Spend for year ended 31st March 2020

One consequence of College reclassification as central government bodies is that, from 1st April 2014, while Colleges continued to prepare accounts under the FE/HE Statement of Recommended Practice, they are now also required to comply with the Central Government budgeting rules. This affects, amongst other things, the way in which non-cash depreciation charges are treated for budgeting purposes and how the Colleges spend the Cash Budget for Priorities funds previously earmarked for depreciation. There is a potential for this spend to move the College's Statement of Comprehensive Income into a deficit position (or increase an existing deficit).

For the Financial Year 2019/2020, this meant that the Regional Strategic Body received cash of £1,060k (2018/2019 £1,060k) which had been earmarked against net depreciation, impacting upon the Consolidated Statement of Comprehensive Income and Expenditure. Without approval to spend this cash it would have been effectively frozen. The Scottish Funding Council issued guidance to the sector on this matter on 30th January 2015 (SFC/AN/03/2015), and subsequently, which provides approval for that cash to be applied to student support, loan repayments, elements of National Bargaining and other pay increases, and to deliver improved services to learners.

Regional Financial Statements for the Year Ended 31st July 2020

PERFORMANCE REPORT (Continued)

Financial Performance (Continued)

Review of Regional Cash Budget for Priorities Spend for year ended 31st March 2020 (Continued)

The impact of the above has contributed £1,060k as a cost before other gains and losses for the 2019/2020 accounting year (2018/2019 £1,060k). However the Scottish Funding Council has confirmed (in its letter to the sector on 30th March 2015) that a deficit resulting from a College following its 30th January 2015 guidance should be treated as a "technical" deficit and should not be interpreted, on its own, as a challenge to a College's ongoing financial sustainability. Audit Scotland accepts that a deficit arising from the use of cash funding originally provided for Cash Budget for Priorities depreciation does not constitute an underlying financial sustainability concern. The impact on the operating position is detailed below.

	<u>2020</u>	<u> 2019</u>
Revenue	£'000	£'000
Student support	-	-
Pay award	401	401
Other elements of pay award and increase in	-	-
pension contributions		
Estates costs	659	659
Total impact on RDEL operating position	1,060	1,060
<u>Capital</u>		
Loan Repayments – Lennartz Repayment		
Total Cash Budget for Priorities spend	1,060	1,060

Other Matters

Amcol Scotland Limited, a company limited by shares and a Scottish Registered Charity, N° SC039758, was transferred to Motherwell College on 31st December 2008. The shares were subsequently transferred to New College Lanarkshire upon legal formation. The results of the company for the 12 months to 31st July 2020 have been incorporated in the Regional Financial Statements.

Consolidated Income for the year was £73,244k, 22.9% of which was non SFC Income (2018/2019 £75,455k, 22.4%). The Regional Strategic Body has accumulated consolidated reserves of £51,672k (2018/2019: restated £49,932k) and net cash balances/loans/overdrafts of £7,642k (2018/2019: £7,477k).

Regional Financial Performance Indicators

	2020	2019
Current Assets : Current Liabilities	0.8:1	0.9:1
Days Cash	40	44

These indicators reflect some stability in the ongoing financial performance.

Regional Financial Statements for the Year Ended 31st July 2020

PERFORMANCE REPORT (Continued)

Financial Performance (Continued)

Going Concern Statement

Having considered all relevant internal and external factors and planning mitigations, the Board of Management is satisfied that the Region has adequate resources and funding support to continue in operation for the foreseeable future. For this reason the going concern basis continues to be adopted in the preparation of Financial Statements. The Regional Strategic Body continues to report a net asset position.

Payment Practice Code

The RSB complies with the CBI Prompt Payment Code and has a policy of paying suppliers by the end of the month following the date of invoice or supply, unless the invoice is disputed. It is also RSB policy to resolve disputes and complaints as quickly as possible. The level of creditors in terms of the proportion of the period end creditors to the aggregated invoiced amounts during the period was 9 days (2018/2019: 10 days). No interest was paid under the Late Payment of Commercial Debts (Interest) Act 1998.

Environmental Sustainability

The New College Lanarkshire (NCL) Estates Strategy (2018-2023) commits NCL to Develop sustainable management practices and outcomes by working towards achieving the following objectives –

- Provide a fit for purpose, environmentally sustainable built environment while embedding environmental and sustainable practices in all estates operations.
- Support and contribute to the Scottish Government's Greener Scotland strategic objectives.
- Ensure the College achieves value for money and secures improvements to economic, social and environmental wellbeing.
- Facilitate the involvement of stakeholders including staff, learners, SMEs, third sector bodies to promote innovation and commitment.

Through delivery of these objectives NCL commits to addressing sector and national environmental and social sustainability challenges, as we recognise we have a significant role to play in supporting the Government's Greener Scotland strategic objectives. We are acknowledged by the Scottish Government via The Climate Change (Scotland) Act 2009 as a 'Major Player', in being one who has a "larger influence or impact" on climate change than others and therefore can deliver emission reductions and adaptation as owners and operators of a large and complex estate. As such we commit to fulfilling all relevant obligations under this Act.

In accordance with the Climate Change (Scotland) Act 2009, we report annually to the Sustainable Scotland Network of which we are a member, on our compliance with Climate Change duties. We also adhere to environmental requirements in areas such as procurement, business travel and building management, and recognise the importance of consistent environmental reporting across public sector bodies.

Through the NCL Estates Strategy, we commit to prioritise capital investment in environments that are proven to be economically viable and sustainable in their construction, operation and in the delivery of the curriculum. The College commits to implementing a robust Carbon Action Plan that will set NCL's sustainable ambitions and targets to address the environmental impact of our activities through planned sustainable practices, and which commits NCL to completing and supporting both the 'Required' and 'Wider Influence' sections of the Public Bodies Climate Change Duties (PBCCD) Reporting tool.

Regional Financial Statements for the Year Ended 31st July 2020

PERFORMANCE REPORT (Continued)

Environmental Sustainability (Continued)

The South Lanarkshire College (SLC) Estates Strategy is intended to complement the overall strategic and operational plans. A synopsis of the Strategy would be:

Acknowledging that the aesthetics of a teaching environment can have a significant positive ethos on learning outcomes and that a comfortable environment enhances the overall learning experience, the main objectives of the College's Estates Strategy are:

- To maintain the existing high quality environment both in functionality and look;
- To consider priorities in providing and obtaining best value in relation to the estates and all its
 activities, providing a safe and secure environment, complying with changing legislation and ensuring
 that sufficient management processes are in place;
- To ensure a financially sound and sustainable environment aimed at providing an ever-improving service to our stakeholders;
- To comply with changing legislation and ensuring that appropriate management processes are in place;
- To acknowledge the importance of environmental issues in the way we enhance the College estate.

The College's low-energy, low-carbon building is performing better than initial modelling suggested and in the two full years of operation has had no negative impact on the overall carbon emissions from the SLC campus.

The Lanarkshire Regional Strategy (2018-2023) states that the Region will "strive to provide a fit for purpose, environmentally sustainable built environment". The Colleges are working together on this.

Ronnie Smith, Chair of the Lanarkshire Board. Professor Christopher Moore, Principal and Chief Executive, New College Lanarkshire, Chief Officer, Regional Strategic Body.

Regional Financial Statements for the Year Ended 31st July 2020

ACCOUNTABILITY REPORT

The Accountability Report is split into two sections, a Corporate Governance Report and a Remuneration and Staff Report. The Region is not required to produce a Parliamentary Accountability Statement.

Corporate Governance Report

The Corporate Governance Report explains the composition and organisation of governance structures and how they support the achievement of objectives. The report includes a Board of Management Report, a Statement of the Board of Management's Responsibilities and a Statement of Corporate Governance and Internal Control.

Board of Management Report - The Lanarkshire Board

This report covers the year from the 1st August 2019 to 31st July 2020 and also includes any developments in the period up to the signing of the financial statements.

Historical Background

The Lanarkshire Board was established by the Lanarkshire Colleges Order 2014 and this Order defines the membership of the Lanarkshire Board, which came into being on the 1st October 2014. There was a transition Board for a year with the last meeting taking place on the 22nd June 2015, and a number of members left the Board on this date. The first meeting of the post-transition Board was the 14th September 2015 following recruitment by open appointment for all non-executive members of this post-transition Lanarkshire Board (except the Chair which is a ministerial appointment) and the election of New College Lanarkshire staff members (24th August 2015) and the Student President (from 1st July 2015 annually).

Distinct from New College Lanarkshire and having a separate Board of Management, the Principal of South Lanarkshire College (SLC), the Chair of SLC, two SLC staff members and the SLC Student President are members of the Lanarkshire Board through the Lanarkshire Colleges Order 2014. SLC is an assigned College to New College Lanarkshire, NCL being the Regional College and the RSB. The SLC members on the Lanarkshire Board were to be reviewed within a year following the open recruitment to the post-transition Lanarkshire Board: recruitment took place to the SLC Board from June to September 2016. Staff elections were held by SLC in August/September 2016 and the ballot closed and the declaration was made on the 12th September 2016. The review of the SLC membership was, therefore, delivered.

Senior Managers Attending the Board

The Lanarkshire Board Members are listed in the tables below. The NCL and SLC Principals and Chief Executives are Board Members and the NCL Principal is Chief Operating Officer of the Lanarkshire Board – the RSB. The NCL Vice Principals attend the Board and Committee meetings as does the Assistant Principal Organisational Development and the Assistant Principal Planning and Informatics. The NCL Head of Estates attends meetings of the Resources and General Purposes Committee and the NCL Assistant Principal Learning and Teaching attends meetings of the CSAO Committee. The Depute Principal of SLC attends the Board and meetings of the CSAO Committee and the SLC Head of Finance attends the Board and the Finance and Audit Committee.

Regional Financial Statements for the Year Ended 31st July 2020

ACCOUNTABILITY REPORT

Changes to Board Members in 2019/2020

The Chair: Keith Fulton, the Senior Independent Member, had taken the role of Interim Chair following a six month leave of absence for Linda McTavish from the 10th September 2018. The role of Interim Chair was extended by the Scottish Government to the 10th August 2019 following Linda McTavish's resignation as Chair on the 8th March 2019. Ronnie Smith was appointed by Scottish Ministers through the public appointments process and was appointed as the Chair from 11th August 2019 to 10th August 2023.

The Senior Independent Member (SIM): Keith Fulton was the SIM and, when he became Interim Chair on the 10th September 2018, Rosemary McKenna subsequently took up the role of the SIM, and this was reported to the Board at its meeting on the 1st October 2018. She held this role until her term expired on the 6th August 2019. The Chairs' Committee on the 29th October 2019 agreed that Keith Fulton would resume the role of SIM and the Vice Chair of the Board, and that this would be reviewed in due course.

The Principals and Chief Executives of NCL and SLC: The Principal and Chief Executive of NCL and Chief Operating Officer of the Lanarkshire Board (the RSB), Martin McGuire, left his employment on the 6th September 2019. Annette Bruton became the Interim Principal from the 7th September 2019 until the 10th November 2019. Professor Christopher Moore was appointed as the Principal and Chief Executive of NCL and the Chief Operating Officer of the Lanarkshire Board from the 11th November 2019.

Stewart McKillop, the Principal and Chief Executive of SLC, retired on the 28th February 2020 and resigned from the Lanarkshire Board at that date. Aileen McKechnie became the Principal of SLC on the 2nd March 2020 and a Lanarkshire Board Member.

Student Elections: Student elections were held in May 2019 and Calum Smith was elected as the Student President at NCL and Liz Newlands was elected as the Student President at SLC with appointments coming into effect from the 1st July 2019. The Annual student elections were held in May 2020 and two new Student Presidents were appointed from the 1st July 2020 – Kathleen-Anne Fannan for NCL and Gemma McClarence for SLC.

Staff Elections: Moira Jarvie was re-elected as the support staff member for four years from the 6th September 2019.

Board Resignations: Rosemary McKenna did not renew her term as Board Member which expired on the 6th August 2019.

Board Appointments: In addition to appointments noted above, there were four Board appointments in the reporting period. Paula Blackadder, Michael McGlynn, Barbara Philliben and Alastair Rennie were appointed as Board Members for four years from 25th October 2019. Three Board Members also had their terms renewed by the Scottish Minister for four years from the 27th August 2019 - Keith Fulton, Kenny Anderson and John Elliott.

Regional Financial Statements for the Year Ended 31st July 2020

ACCOUNTABILITY REPORT (Continued)

Board of Management Report (Continued)

Membership of the Lanarkshire Board

The members of the New College Lanarkshire Board of Management, pursuant to the Further and Higher Education (Scotland) Acts 1992 and 2005, the Post-16 Education (Scotland) Bill 2013 and the Lanarkshire Colleges Order 2014, who served during the period from the 1st August 2019 to 31st July 2020 are set out below. This table also covers changes to the signing of the Financial Statements.

The Board Members of the Lanarkshire Board:

Changes During Reporting Period

		Date became	
Board Member	<u>Designation</u>	<u>Member</u>	Resigned
Ronnie Smith	Chair of the Board by public appointment by Scottish Ministers from 11 th August 2019 to 10 th August 2023	11 th August 2019	
Kenny Anderson	Chair of the Finance Committee	27 th August 2015. Term renewed by Scottish Ministers for four years from 28 th August 2019	
Paula Blackadder	Board Member	25 th October 2019	
Annette Bruton	Interim New College Lanarkshire Principal and Chief Executive. Chief Officer of the Regional Strategic Body	7 th September 2019	Left interim position on the 10 th November 2019
Jean Carratt	South Lanarkshire College Teaching Staff Member	12 th September 2016	
Lorraine Cowan	NCL Teaching Staff Member	30 th April 2019	
Dianne Dixon	Board Member	13 th March 2019	
John Elliot	Board Member	27 th August 2015. Term renewed by Scottish Ministers for four years from 28 th August 2019	
Kathleen – Anne Fannan	Student President NCL	1 st July 2020	
Yvonne Finlayson	Board member and Chair of the Audit & Risk Committee from 2 nd September 2019	13 th March 2019	
Keith Fulton	Senior Independent Member of the Board. Interim Chair of the Lanarkshire Board from 10 th September 2018 for a period of up to 6 months and this was then extended to the 10 th August 2019	27 th August 2015. Term renewed by Scottish Ministers for four years from 28 th August 2019	
Rose Harkness	South Lanarkshire College Support Staff Member	12 th September 2016	
Moira Jarvie	New College Lanarkshire Support Staff Member	24 th August 2015. Re-elected for four years in contested election on the 6 th September 2019	
Andy Kerr	Chair of the South Lanarkshire College Board. Appointed to the Board 25 th May 2018	25 th May 2018	
Gemma McClarence	Student President SLC	1 st July 2020	

Regional Financial Statements for the Year Ended 31st July 2020

ACCOUNTABILITY REPORT (Continued)

Board of Management Report (Continued)

The Board Members of the Lanarkshire Board (Continued):

Changes During Reporting Period

Board Member	<u>Designation</u>	<u>Date became</u> <u>Member</u>	Resigned
Michael McGlynn	Board Member	25 th October 2019	
Martin McGuire	New College Lanarkshire Principal and Chief Executive. Chief Officer of the Regional Strategic Body	Continued to the Post Transition Board – September 2016	Left employment on 6 th September 2019
Rosemary McKenna	Chair of the CSAO Committee – stepped down from the Chair on 13 th November 2017. Senior Independent Member of the Board from 10 th September 2018 until the end of her term	6 th August 2015	6 th August 2019
Aileen McKechnie	South Lanarkshire College Principal	2 nd March 2020	
Stewart McKillop	South Lanarkshire College Principal	Continued to the Post Transition Board – September 2016. Retired 28 th February 2020	Resigned from the Board on retirement 28 th February 2020
Ryan McRobert	Board Member	13 th March 2019	
Professor Christopher Moore	New College Lanarkshire Principal and Chief Executive. Chief Officer of the Regional Strategic Body	11 th November 2019	
Elizabeth Newlands	South Lanarkshire College Student President	25 th February 2019	30 th June 2020
Matthew O'Hare	Board Member	31 st January 2017	
Barbara Philliben	Board Member	25 th October 2019	
Alastair Rennie	Board Member	25 th October 2019	
Calum Smith	New College Lanarkshire Student President	1 st July 2019	30 th June 2020
David Winning	Board Member – Chair of the CSAO Committee from 13 th November 2017	31 st January 2017	

Regional Financial Statements for the Year Ended 31st July 2020

ACCOUNTABILITY REPORT (Continued)

Board of Management Report (Continued)

Attendance at the Lanarkshire Board

There have been four meetings of the Lanarkshire Board in the period from the 1st August 2019 prior to the Board discussion of the accounts on the 14th December 2020 as follows: The attendance rate of Board Members at these meetings was 84.5%. This does not include the meeting scheduled for 14th December 2020 or any special meetings of the Board called after mid October 2020.

Lanarkshire Board Committee Structure and Attendance

The Lanarkshire Board has formally constituted committees which have specific terms of reference and act with delegated authority from the Board. SLC are represented at each committee either through membership or being in attendance. SLC decisions from its own Board and Committees are reviewed at the respective equivalent committee. The Board's key committees and members from 1st August 2019 for the period in question are:

Audit & Risk Committee: Chair is Yvonne Finlayson (formally appointed at the 2nd September 2019 meeting), John Elliott, Ryan McRobert and Alastair Rennie.

The committee met on the following dates: 2nd September 2019, 18th November 2019, 24th February 2020, 18th May 2020 and 7th September 2020. The attendance of the committee members was 84%.

Finance Committee: Chair Kenny Anderson, Moira Jarvie, Matthew O'Hare, Paula Blackadder and Christopher Moore. Martin McGuire left employment on the 6th September 2019 and Annette Bruton became the Interim Principal and a member of this Committee from the 7th September until the 10th November 2019. Christopher Moore then became a member on the 11th November 2019. Matthew O'Hare resigned from the committee on the 5th December 2019.

The committee met on the following dates: 9th September 2019, 18th November 2019, 9th December 2019, 2nd March 2020, 8th April (special meeting), 1st June 2020, 29th September 2020 and the attendance at the committee is 90%.

Curriculum, Student Affairs and Outcomes (CSAO) Committee: Chair David Winning, Jean Carratt, Lorraine Cowan, Dianne Dixon, Martin McGuire/Annette Bruton/Christopher Moore, Stewart McKillop/Aileen McKechnie, New College Lanarkshire President Calum Smith/Kathleen-Anne Fannan and South Lanarkshire College Student President Elizabeth Newlands/Gemma McClarence. Barbara Philliben joined this Committee upon her appointment to the Board.

The committee met on the following dates: 2nd September 2019, 18th November 2019, 24th February 2020, 18th May 2020 and 7th September 2020. The attendance of committee members was 81%.

Regional Financial Statements for the Year Ended 31st July 2020

ACCOUNTABILITY REPORT (Continued)

Board of Management Report (Continued)

The Board Members of the Lanarkshire Board (Continued):

Resources and General Purposes Committee (RGP): Chair Keith Fulton, Martin McGuire/Annette Bruton/Christopher Moore, Barbara Philliben (as of 20th July 2020) and Michael McGlynn.

The committee met on the following dates: 9th September 2019, 18th November 2019, 2nd March 2020, 20th July 2020 (special meeting) and 14th September 2020. The attendance of committee members was 84%.

Chairs' Committee: Chair Ronnie Smith, Kenny Anderson, Yvonne Finlayson, Dave Winning, Keith Fulton and Andy Kerr. There were meetings on the 29th October 2019, 15th April 2020 and 12th May 2020. Attendance was 83%.

Remuneration Committee: Chair Kenny Anderson, Keith Fulton, Yvonne Finlayson and Dave Winning.

The committee met on the 2nd March 2020 and the 28th October 2020.

Nomination and Search Committee: Chair Keith Fulton, Chair of SLC and Chair of the RGP (or two committee chairs), Independent member from another region. This committee met on the 23rd and 24th September 2019 to recruit 4 new members to the Board.

A full Register of Interest can be found through http://www.nclanarkshire.ac.uk/us/board-of-management/meet-the-board/register-of-interests.

All non-executive positions within the Board are voluntary and unpaid with the exception of the Chair, who claims an allowance for hours worked.

Regional Financial Statements for the Year Ended 31st July 2020

ACCOUNTABILITY REPORT (Continued)

Board of Management Report (Continued)

Related Party Transactions

New College Lanarkshire (NCL) is a body incorporated under the Further and Higher Education (Scotland) Acts 1992 and 2005 and is sponsored by the Scottish Government via the Scottish Funding Council (SFC). The SFC is regarded as a related party. During the period, New College Lanarkshire has had various material transactions with the SFC.

In addition NCL has had various material transactions with other Government Departments. Most of these have been with North Lanarkshire Council, South Lanarkshire Council, East Dunbartonshire Council, the Student Awards Agency Scotland, Scottish Enterprise, Skills Development Scotland and Job Centre Plus.

Due to the nature of NCL's operations and the composition of its Board of Management (being drawn from local public and private sector organisations), it is inevitable that transactions will take place with organisations with which the College's Board of Management has an interest. With the exception of South Lanarkshire College and nursery education provided by the 100% subsidiary Amcol Scotland Limited, all transactions involving organisations in which a member of the College's Board of Management may have a material interest, are conducted at Arm's-length in accordance with normal project and procurement rules.

Other than the above, the College had transactions with no other publicly funded, representative and other non-public bodies in which Board of Management members held official positions during the period to 31st July 2020.

Regional Financial Statements for the Year Ended 31st July 2020

ACCOUNTABILITY REPORT (Continued)

Board of Management Report (Continued)

During the year, New College Lanarkshire entered into the following material transactions with the following Board Members, members of the Senior Management Team and other related parties:

South Lanarkshire College

During the year ended 31st July 2020, South Lanarkshire College was charged £35k by New College Lanarkshire covering membership fee recharges and contributions to the costs of the Regional Board. At 31st July 2020 £16k had yet to be invoiced in relation to this recharge.

At 31st July 2020, other than the above, SLC was a net debtor to the value of £19k.

Amcol Scotland Limited

During the year ended 31st July 2020, New College Lanarkshire worked closely with Amcol Scotland Limited in furthering the provision of Further Education in the community. During the year ended 31st July 2020, Amcol Scotland Limited provided the College with goods and services (including the provision of childcare to assist 137 incidents of placement) to a total value of £669k.

Rent and Service Charges payable to the College by Amcol Scotland Limited totalling £186k were paid in respect of the year ended 31st July 2020.

At 31st July 2020, Amcol Scotland Limited was a net debtor to the value of £16k.

During the year in question, the following members of the Board of Management and the Senior Management Team were connected being Directors of Amcol Scotland Limited: Moira Jarvie (Support Staff Member of the Board of Management) and Iain Clark (Vice Principal: Resources).

Personal Data Security

There were 6 known incidents of personal data breaches in 2019/2020 (2 incidents - 2018/2019). None of the six breaches were referred to the Information Commissioner's Office based on the assessment of risk to the data subject(s) being low and the steps taken to contain the breach where relevant to do so. None of the breaches related to data loss and, in each case, appropriate learning points were identified and acted on.

Estates Strategy

The NCL Estates Strategy covers the ten year period 2018/2028. Authored in 2018 and reviewed in 2019, the Strategy addresses how NCL's Built Environment will respond to and support NCL's future curriculum development including key influencers such as the SFC National STEM Strategy; the government's planned expansion in early learning and childcare provision, and the enhancement of senior phase pathways such as apprenticeships and vocational programmes. It provides direction in response to the identified backlog and cyclical maintenance requirements as set out in the SFC College Sector Estates Condition Survey and the appropriate actions to be taken to ensure NCL continue to take a leading role in addressing the wider environmental and social sustainability challenges put forward by The Climate Change (Scotland) Act 2009, while also highlighting potential barriers which may hinder or prevent the necessary Built Environment response to the identified influencers. South Lanarkshire College has a separate Estates Strategy, referred to in the Performance Report. The Lanarkshire Regional Strategy (2018-2023) states that the Region will "strive to provide a fit for purpose, environmentally sustainable built environment". The Colleges are working together on this.

Regional Financial Statements for the Year Ended 31st July 2020

ACCOUNTABILITY REPORT (Continued)

Board of Management Report (Continued)

Regionalisation - Benefits and Regional Structure Review

Regional Benefits Summary Statement

The Lanarkshire Board has recognised that there are benefits to be gained from regionalisation. Examples of what has been achieved to date include:

- The creation and development of an agreed Regional Strategy;
- The establishment of a Regional Risk Strategy and Register;
- Joint procurement in areas such as waste management and catering as part of a regional Value for Money policy;
- Joint curriculum development in specific curricular areas;
- Collaboration around student recruitment to help ensure that places are not blocked as a result of an offer from one Lanarkshire college being replicated by the other; and
- As appropriate, the transfer of credits across Lanarkshire enabling full benefit of the allocation to the Region and its learners.

A Regional Collaboration Plan was agreed in principle by the Board at its meeting on the 7th October 2019 and that plan set out examples of existing shared good practice include the following:

- Health and Safety Procedures
- Student Associations' Engagement
- FED online Tool data sharing
- Two way sharing of IT Systems and approaches
- Internal verification approaches
- HR Networking meetings
- Student recruitment collaboration with regard to the Application and Acceptance Policy
- Credits and other transfers as appropriate
- Mutual exchange of financial information
- Regular joint Senior Finance staff meetings
- Joint approach on Government Banking and BREXIT arrangements
- Joint working towards each Colleges BSL Action Plan
- Curriculum progression routes in Hospitality and Sport
- Joint submission ESF Skills template to SFC

The draft plan also stated that exploring further possible developments in the alignment of systems and processes for mutual and regional benefit are actively under consideration. This included the identification and application of operational strengths in each College which could be shared. There was also scope for greater integration and collaborative value aimed at providing improvement and overall regional excellence for learners, staff and stakeholders alike. A number of opportunities are identified in the draft plan in the following areas: Curriculum, Stakeholder Benefit, Organisational Infrastructure and Finance.

Regional Financial Statements for the Year Ended 31st July 2020

ACCOUNTABILITY REPORT (Continued)

Regional Structure Review

However, having identified these opportunities the Board has also recognised that there are barriers to regionalisation which are inherent in the unique Lanarkshire Board model as legislated for in the 2014 Lanarkshire Order. NCL is designated as both the Regional College and the RSB i.e. the Lanarkshire Board and the Lanarkshire Board has a dual role as the Board of NCL and as the RSB. South Lanarkshire College (SLC) is assigned to the Lanarkshire Board but it has its own autonomous Board within this structure and the Board and College have their own aspirations in reflection of this autonomy. This model for the Lanarkshire Board relies, as partnerships do, on an alignment of the willing and separate aspirations can affect the delivery of partnership working. The Chair of the Lanarkshire Board initiated a review of the regional structure following his appointment in August 2019 with the agreement of the Lanarkshire Board and in collaboration with the Chair of SLC. This review along with a review by an SFC funded consultant in August/September 2019 and a subsequent SFC evaluation of the Lanarkshire Board in October 2019, which was part of a review of all the RSB's, identified barriers to regionalisation including the current structure and potential areas for improvement. In the SFC Report on the Lanarkshire Board (as part of a wider review of all RSBs) dated 20th October 2020 the recommendation read – "We recommend that the RSB should be dissolved and both colleges manage themselves as separate regional entities, forming a direct relationship with SFC. For clarity, we also encourage both colleges to continue to be part of appropriate education, skills and economic recovery regional planning, and to build useful collaborations together or with other partners, and to foster strong economic planning partnerships at a Lanarkshire and wider Glasgow level." The Chair of the Lanarkshire Board, following the collaborative working with SLC, is currently in discussion with the SFC about the future arrangements for the regional structure in Lanarkshire with a view to bringing change to this structure. This will potentially impact on current Board arrangements.

Disclosure of information to auditors

The Lanarkshire Board members who held office at the date of approval of this report confirm that, so far as they are each aware, there is no relevant audit information of which the College's auditors are unaware; and each Board member has taken all the steps that he or she ought to have taken to be aware of any relevant audit information and to establish that the College's auditors are aware of that information.

The Lanarkshire Board determine that given the guidance there is no need to prepare a Parliamentary Accountability Report.

Ronnie Smith, Chair of the Lanarkshire Board. Professor Christopher Moore, Principal and Chief Executive, New College Lanarkshire, Chief Officer, Regional Strategic Body.

Regional Financial Statements for the Year Ended 31st July 2020

ACCOUNTABILITY REPORT (Continued)

Statement of the Board of Management's Responsibilities

In accordance with the Further and Higher Education (Scotland) Acts 1992 and 2005, a Board of Management is responsible for the administration and management of an organisation's affairs, including ensuring an effective system of internal control, and is required to present audited Financial Statements for each financial year.

The Board of Management is responsible for keeping proper accounting records which disclose with reasonable accuracy at any time the financial position of the organisation and enable it to ensure that the Financial Statements are prepared in accordance with the Further and Higher Education (Scotland) Acts 1992 and 2005, the 2014 Statement of Recommended Practice and 2015 Guidance Note: Accounting for Further and Higher Education and other relevant accounting standards. In addition, within the terms and conditions of a Financial Memorandum agreed between the Scottish Funding Council and a Board of Management, the Board of Management, through its designated office holder, is required to prepare Financial Statements for each financial year which give a true and fair view of the state of affairs and of the surplus or deficit and cash flows for that year.

In preparing these Consolidated Regional Financial Statements, the Board of Management has ensured that:

- Suitable accounting policies have been selected and applied consistently;
- Judgements and estimates have been made that are reasonable and prudent;
- Applicable accounting standards have been followed, subject to any material departures disclosed and explained in the Financial Statements; and
- Financial Statements have been prepared on the going concern basis unless it is inappropriate to presume that the organisation will continue in operation. The Board of Management is satisfied that it has adequate resources and funding support to continue in operation for the foreseeable future: for this reason the going concern basis continues to be adopted in the preparation of Financial Statements.

The Board of Management has taken reasonable steps to:

- Ensure that funds from the Scottish Funding Council are used only for the purposes for which they have been given and in accordance with the Financial Memorandum and any other conditions which the Scottish Funding Council may from time to time prescribe;
- Ensure that there are appropriate financial and management controls in place to safeguard public funds and funds from other sources;
- Safeguard the assets of the organisation and prevent and detect fraud; and
- Secure the economical, efficient and effective management of the organisation's resources and expenditure.

The key elements of the system of internal financial control, which are designed to discharge the responsibilities set out above, include the following:

- Clear definitions of the responsibilities of, and the authority delegated to, the Board of Management and the executive;
- A comprehensive medium and short-term planning process, supplemented by detailed annual income and expenditure, capital and cash flow budgets;
- Regular reviews of key performance indicators and business risks, and reviews of financial results involving variance reporting and updates of forecast outturns;

Regional Financial Statements for the Year Ended 31st July 2020

ACCOUNTABILITY REPORT (Continued)

Statement of the Board of Management's Responsibilities (Continued)

- Clearly defined and formalised requirements for the approval and control of expenditure, with investment decisions involving capital or revenue expenditure being subject to detailed appraisal and review according to approval levels;
- Comprehensive Financial Regulations, detailing financial controls and procedures; and
- Professional Internal Audit Services whose annual programmes are approved by the Audit & Risk Committee and who provide the Audit & Risk Committee with a report on the internal audit activity within the organisation and an opinion on the adequacy and effectiveness of the system of internal control, including financial control.

Any system of internal control can, however, only provide reasonable, but not absolute, assurance against material misstatement or loss.

Statement of Corporate Governance and Internal Control

The Region is committed to exhibiting best practice in all areas of corporate governance and internal control. This summary describes the manner in which the organisation has applied the principles in The UK Corporate Governance Code, published by the Financial Reporting Council in June 2018, The Turnbull Committee (Turnbull Guidance) and The Revised Code of Good Governance for Scotland's Colleges 2016. Its purpose is to help the readers of the Financial Statements understand how the principles have been applied.

On 1st October 2014, the Lanarkshire Colleges Order 2014 designated the Board of Management of New College Lanarkshire as a Regional College; made the College a Regional Strategic Body; and assigned the Board of Management of South Lanarkshire College to the College. The Board was transitional until the appointment of non-executive Board Members by open appointment which was completed in August 2015. The constitution of New College Lanarkshire is altered to reflect its new role as a Regional Strategic Body. The New College Lanarkshire Board membership is increased so that the Chair, Principal, two staff members and one student member of the Board of South Lanarkshire College are also members of the Board of Management of New College Lanarkshire. There are also amendments to the provisions regarding qualifications, tenure of office and resignation of the additional members of the Board of New College Lanarkshire.

It is the duty of a Regional Strategic Body to exercise its functions with a view to securing the coherent provision of a high quality of fundable further and higher education in the localities of its Colleges. In doing so, the Regional Strategic Body must have regard to any fundable further education and fundable higher education provided by any other post-16 education bodies in the localities of its Colleges. Inter-alia, the Board must monitor the performance of its Colleges in accordance with the Further and Higher Education Scotland Act 2005. The Board may give such directions to its Colleges, or to any of them, as it considers appropriate, in accordance with the 2005 Act.

In the opinion of the Board of Management, the RSB complies with all provisions of The UK Corporate Governance Code and The Turnbull Guidance in so far as they apply to further education, and has complied throughout the period ended 31st July 2020. It is also the opinion of the Board of Management that the College and the RSB comply with The Revised Code of Good Governance for Scotland's Colleges 2016, and it has complied throughout the said period. Further, the Financial Memorandum with the SFC also requires compliance with the Scottish Public Finance Manual (SPFM) and the governance guidance therein. In the opinion of the Board of Management, the SPFM has also been complied with for the period ended 31st July 2020. The Internal Audit Report on Corporate Governance presented to the Audit & Risk Committee on the 20th May 2019 was "strong". There has been no substantive change in governance arrangements since review.

Regional Financial Statements for the Year Ended 31st July 2020

ACCOUNTABILITY REPORT (Continued)

Statement of Corporate Governance and Internal Control (Continued)

A College's Board of Management is responsible for the organisation's system of internal control and for reviewing its effectiveness. Such a system is designed to manage rather than eliminate the risk of failure to achieve business objectives and can only provide reasonable and not absolute assurance against material misstatement or loss. The Board of Management is of a view that there is an ongoing process for identifying, evaluating and managing the significant risks that have been in place for the period covered by the Financial Statements and up to the date of the approval of the Financial Statements; said risks inter-alia being COVID-19, Financial and Operational Sustainability and the uncertain impact of Brexit. Refer to pages 5 and 6 of the Statements. This process is regularly reviewed by the Board of Management. In respect of its strategic and development responsibilities, each year the Board of Management holds a meeting including the College Executive. The timing of the event is arranged to facilitate Board Members input to the Regional Strategic and Operational Plans.

The Regional Board of Management normally meets four times per annum and has several committees: Audit & Risk, Finance, Resources & General Purposes, Curriculum, Student Affairs & Outcomes, and Remuneration. The Nominations and the Chairs' Committees meet if and when needed. All committees are formally constituted with terms of reference.

Finance Committees recommend to the Board of Management the annual revenue and capital budgets and monitors performance in relation to the approved budgets.

The respective Remuneration Committees determine the remuneration of the Principal and the Senior Management Team.

The Audit & Risk Committee normally meets four times per annum, with the external and internal auditors in attendance. The Committee considers detailed reports together with recommendations for the improvement of the systems of internal control and management responses and implementation plans. It also receives and considers reports from the Scottish Funding Council (and other relevant bodies) as they affect the organisation's business and monitors adherence to the regulatory requirements. Whilst senior executives attend meetings of the Audit & Risk Committee as necessary, they are not members of the Committee and the Committee may, at any time, meet with the internal or external auditors independently.

Senior Management Teams receive reports and consider possible control issues brought to their attention by early warning mechanisms embedded within the operational units. The Senior Management Team and the Audit & Risk Committee also receive reports from internal audit, which include recommendations for improvement. The Audit & Risk Committee's role in this area is confined to a high level review of the arrangements for internal control. At the end of each Academic Year the Board of Management consider a report from the Audit & Risk Committee regarding its annual assessment.

The Board of Management is satisfied that it has adequate resources and financial support to continue in operation for the foreseeable future, for this reason the going concern basis continues to be adopted in the preparation of Financial Statements.

The total chargeable costs arising in relation to the Regional College Board for the Year Ended 31st July 2020 were £56k (2018/2019 £62k). South Lanarkshire College was recharged £35k (2018/2019 £38k). The Scottish Funding Council provided £nil (2019 £nil) to offset these costs.

Regional Financial Statements for the Year Ended 31st July 2020

ACCOUNTABILITY REPORT (Continued)

Statement of Corporate Governance and Internal Control (Continued)

No member of the New College Lanarkshire or South Lanarkshire College executive teams receive any payment in relation to Regional duties, other than reimbursement of expenses.

With the two changes during the year of Principalship, it should be noted that there was Continuity of Governance assurance between Martin McGuire and Annette Bruton, and then between Annette Bruton and the incumbent Principal. This allows for a commentary on the full financial year.

COVID-19 Statement

From a Governance perspective, the Board meeting scheduled for the 23rd March was postponed due to COVID-19. The Chair of the Board and the Board Secretary subsequently convened a special on-line meeting of the Chairs' Committee on the 15th April 2020. The Chairs' Committee has delegated authority from the Board and this meeting considered the business of the Board for that postponed meeting. The Board moved all its Committees and Board meetings on-line for the time being and all other scheduled meetings have been held and the business of the Board conducted as usual. There have been additional meetings of the R&GP and Finance Committees in this period and there have been meetings of the Chairs' Committee.

From a financial and operational perspective, the Colleges have managed to adapt to deliver against target in both areas for 2019/20. However the Board is aware of the potential impact of COVID-19 in terms of Financial Sustainability and operational performance beyond 2019/20, exacerbating an already very difficult fiscal environment, and notwithstanding the uncertainty of the impact of Brexit. This remains therefore an area of great concern to the Board.

Ronnie Smith, Chair of the Lanarkshire Board. Professor Christopher Moore, Principal and Chief Executive, New College Lanarkshire, Chief Officer, Regional Strategic Body.

Regional Financial Statements for the Year Ended 31st July 2020

ACCOUNTABILITY REPORT (Continued)

Remuneration and Staff Report

Introduction

The Regional Strategic Body is required to prepare and publish within its financial statements an annual Remuneration Report under the Government Financial Reporting Manual (FReM) issued by the Scottish Government.

Remuneration Policy

The Board of Management has adopted the key principles and policies set out in the Guidance Note on the Operation of Remuneration Committees in Scottish Higher Education (Committee of Scottish Chairs August 2015).

Remuneration and Staff Report

The Regional Strategic Body takes the view that the Principal and Vice Principals of New College Lanarkshire and the Principal of South Lanarkshire College are the key salaried members of the Regional Strategic Body (RSB) with a strategic position within the organisation who influence the decisions of the RSB as a whole, and only they and any non-executive members of the Board of Management should be the subject of the Remuneration Report. None of the non-executive members of the Board of Management receives a salary or pension as a result of their position with the RSB, so only the Principals and New College Lanarkshire Vice Principals are shown below.

Remuneration		<u>Year</u>	ended 31st July	<u> 2020</u>	<u>Yea</u>	ır ended 31 st Jul	y 2019
Name	Role	Salary	Pension	Total	Salary	Pension	Total
			Contribution			Contribution	
		£'000	£'000	£'000	£'000	£'000	£'000
Ronnie	Chair,	20-25	0	20-25	0	0	0
Smith	Lanarkshire Board						
Keith	Interim Chair,	0-15	0	0-15	0-15	0	0-15
Fulton	Lanarkshire Board						
Christopher	Principal,	90-95	20-25	110-120	n/a	n/a	n/a
Moore	NCL						
Annette	Interim	15-20	0	15-20	n/a	n/a	n/a
Bruton	Principal,						
	NCL						
Martin	Principal,	10-15	0-5	10-20	140-145	20-25	165-170
McGuire	NCL						
lain	Vice-	90-95	15-20	110-115	90-95	15-20	110-115
Clark	Principal						
Ann	Vice-	90-95	15-20	110-115	n/a	n/a	n/a
Baxter	Principal				, -	, -	, -
Aileen	Principal,	50-55	10-15	60-65	n/a	n/a	n/a
McKechnie	SLC						
Stewart	Principal,	85-90	15-20	100-105	140-145	20-25	160-165
McKillop	SLC						

Regional Financial Statements for the Year Ended 31st July 2020

<u>ACCOUNTABILITY REPORT (Continued)</u>

Remuneration and Staff Report (Continued)

Notes to remuneration table:

- Ann Baxter was appointed to the temporary role of Vice Principal: Acting on 3rd June 2019 and is excluded from the figures for year to 31st July 2019. She has remained in post in an acting capacity and is therefore included for the full year to 31st July 2020.
- Martin McGuire left NCL on 6th September 2019. Annette Bruton was appointed as Interim Principal and Chief Executive on 7th September 2019 and left the College's employment on 10th November 2019 on the appointment of Professor Christopher Moore as Principal and Chief Executive of NCL on a substantive basis from 11th November 2019. Data for these three individuals reflects proportion of year worked.
- Stewart McKillop retired as Principal and Chief Executive of SLC on 28th February 2020. The role was taken by Aileen McKechnie who joined SLC on 2nd March 2020 as Principal and Chief Executive on a substantive basis. Data for these two individuals reflects proportion of year worked.

The Remuneration Committee of New College Lanarkshire determines the remuneration of the Principal and the Senior Management Team. The Remuneration Committee of South Lanarkshire College determines the salary of the Principal and the Senior Management Team.

Regional Financial Statements for the Year Ended 31st July 2020

ACCOUNTABILITY REPORT (Continued)

Remuneration and Staff Report (Continued)

Salary

Salary includes pensionable and non-pensionable payments. It does not include amounts which are a reimbursement of expenses directly incurred in the performance of an individual's duties, employers' national insurance contributions or employers' pension contributions. In this report this is also referred to as remuneration.

Staff numbers and costs

	Year to July 2020		Year to July 2019	
	FTE	Total Cost £'000	FTE	Total Cost £'000
Staff on permanent contracts	1,107	49,938	1,118	45,884
Staff on temporary contracts	96	5,601	68	4,593
	1,203	55,539	1,186	50,477

Median Remuneration

The banded remuneration of the highest paid senior post holder (annual equivalent for Martin McGuire's tenure in period as Principal) in the Region in the financial year 2019/2020 was £140k to £145k (2018/2019 £140k to £145k). This was 3.4 times (2018/2019 3.6 times) the median remuneration of the permanent workforce which was £41,526 as at 1st April 2020 (2018/2019 £39,329). However the ratio reduced to 3.2 times by the end of the financial year, due to a decrease in the substantive salary for the role of Principal and Chief Executive of NCL in accordance with the principles outlined in Scottish Government Public Sector Pay Policy for vacant Chief Executive roles.

In 2019/2020 no employees (2018/2019 nil) received remuneration in excess of the highest paid senior post holder. Remuneration ranged from £17,290 (rising to £17,590 on 1^{st} April 2020) to banded remuneration of £140k to £145k (annual equivalent value), which reduced to £130k-£135 by the end of the financial year. (2018/2019 £17,290 to banded remuneration £140k to £145k).

Accrued Pension Benefits

Pension benefits for employees are provided through the Scottish Teacher's Superannuation Scheme (STSS), a defined benefit scheme, which is notionally funded, and the Local Government Pension Scheme (LGPS), both of which were contracted out of State Earnings-Related Pension Scheme until April 2016. Both STSS and LGPS converted from final salary to career average schemes, though providing protection for benefits built up prior to that date. This means that pension benefits going forward are based on average earnings over the term of membership of the scheme, accrued based on the number of years membership of the schemes. Pension benefits are provided to senior officials on the same basis as all other staff.

The STSS scheme operates a normal retirement age of 65, although members of the STSS who joined prior to 1st April 2007 have a preserved retirement age of 60 years. For the LGPS scheme, the normal retirement age is 65 years.

Regional Financial Statements for the Year Ended 31st July 2020

ACCOUNTABILITY REPORT (Continued)

Remuneration and Staff Report (Continued)

Contribution rates are set annually for all employees, and further details can be found on the respective websites at https://pensions.gov.scot/teachers and www.spfo.org.uk. There is no automatic entitlement to a lump sum. Members may opt to give up (commute) pension for a lump sum up to the limit set by the Finance Act 2004. The accrual rate guarantees a pension based on career average pensionable salary and years of pensionable service.

Senior Officials Pension

Pension benefits are provided to senior officials on the same basis as all other staff. The accrued pension benefits for senior officials currently in post are set out in the tables below.

<u>Name</u>	Accrued pension at pension age at 31st July 2020 £'000	Accrued lump sum at pension age at 31st July 2020 £'000	Real increase in pension 1 st August 2019 to 31 st July 2020 £'000	Real increase in lump sum 1 st August 2019 to 31 st July 2020 £'000
Christopher Moore	0-5	0-5	0-2.5	0-2.5
lain Clark	25-30	75-80	0-2.5	0-2.5
Ann Baxter	25-30	85-90	0-2.5	2.5-5
Aileen McKechnie	0-5	0-5	0-5	0-5
	CETV at	CETV at	Real increase	
	31st July 202	20 31 st July 2019	in CETV*	
<u>Name</u>				
	£'000	£'000	£'000	
Christopher Moore	23	0	11	
lain Clark	567	504	46	
Ann Baxter	709	664	33	
Aileen McKechnie	12	0	12	

These benefits have accrued over the duration of the employees' membership of the schemes in which time contributions may have been transferred from previous employers and by the employees themselves. While the Chair is remunerated through claiming daily allowances, he is not a member of a College pension scheme.

Cash Equivalent Transfer Value (CETV)

A Cash Equivalent Transfer Value (CETV) is the actuarially assessed capitalised value of the pension scheme benefits accrued by a member at a particular point in time.

The value of the accrued pension benefits has been calculated on the basis of the age at which the person will first become entitled to receive a pension on retirement without reduction on account of its payment at that age; without exercising any option to commute pension entitlement into a lump sum; and without any adjustment for the effects of future inflation. The pension figures shown relate to the benefits that the person has accrued as a consequence of their total LGPS or STSS service and not just their current appointment.

Regional Financial Statements for the Year Ended 31st July 2020

ACCOUNTABILITY REPORT (Continued)

Remuneration and Staff Report (Continued)

In considering the accrued pension benefits figures the following contextual information should be taken into account:

- The figures for pension and lump sum are illustrative only in light of the assumptions set out above and do not necessarily reflect the actual benefits that any individual may receive upon retirement.
- The accrued benefits figures are reflective of the pension contributions that both the employer and the scheme member have made over a period of time.

Real increase in CETV

*This reflects the increase in CETV that is funded by the employer. It does not include the increase in accrued pension due to inflation, contributions paid by the employee (including the value of any benefits transferred from another pension scheme or arrangement) and uses common market valuation factors for the start and end of the period.

Compensation for loss of office

There were no voluntary exit packages at New College Lanarkshire during the year. There were no voluntary exit packages at South Lanarkshire College during the year. There were packages in the prior year at New College Lanarkshire for 18 people amounting to £594k.

Regional Financial Statements for the Year Ended 31st July 2020

ACCOUNTABILITY REPORT (Continued)

Remuneration and Staff Report (Continued)

Sickness Absence and Staff Turnover

Sickness Absence and Staff Turnover figures exclude the Amcol Scotland Limited subsidiary.

Sickness

New Co	ollege Lanarks	hire	South Lanarkshire College
		Total	Total
	% of Total	Absence	% of Total Absence
Session	Absence	Rate	Absence Rate
2019/2020		3.4%	4.1%
Long-Term	77.0%		84.6%
Short-Term	23.0%		15.4%
2018/2019		3.8%	3.9%
Long-Term	72.0%		76.4%
Short-Term	28.0%		23.6%

Short-term absence at New College Lanarkshire is defined as 20 calendar days or less, while South Lanarkshire use a 15 working day definition. For this reason, a regional indicator has not been shown.

Turnover

Permanent turnover (including turnover at both New College Lanarkshire and South Lanarkshire College) was 3.3%.

Gender Breakdown at year end 31st July 2020

Gender	Headcount	FTE
F	1,045 (67.5%)	790 (65.7%)
M	503 (32.5%)	413 (34.3%)
Total	1,548	1,203

Gender Breakdown at year end 31st July 2019

Gender	Headcount	FTE
F	1,042 (67.4%)	779 (65.7%)
M	505 (32.6%)	407 (34.3%)
Total	1,547	1,186

Regional Financial Statements for the Year Ended 31st July 2020

ACCOUNTABILITY REPORT (Continued)

Remuneration and Staff Report (Continued)

Facility Time

In accordance with the Trade Union (Facility Time Publication Requirements) Regulations 2017, the Colleges provided the following support through paid facility time for union officials working at the Colleges during the year ended 31st July 2020.

Relevant union officials

Number of employees who were relevant union	Full-time equivalent employee number:
officials during the relevant period:	
16	1.96

Note that New College Lanarkshire now recognises three unions, EIS/FELA, UNISON and UNITE.

Percentage of time spent on facility time

Percentage:	Number of employees:	
0%	NIL	
1%-50%	16	
51% - 99%	NIL	
100%	NIL	

Percentage of pay bill spent on facility time

Total cost of facility time:	£77k
Total pay bill:	£55,539k
Percentage of the total pay bill spent on facility	
time:	0.14%

Paid trade union activities

Time spent on trade union activities as a	
percentage of total paid facility time hours:	20%

Regional Financial Statements for the Year Ended 31st July 2020

Employment of Disabled Persons

The RSB consider all applications for employment from disabled persons, and will interview all applicants declaring a disability who meet the minimum criteria for advertised posts. The RSB is a Committed Employer under the Disability Confident national scheme for employers. Where an existing employee becomes disabled, every effort is made to ensure that employment within the RSB continues.

Equalities/Social Responsibility

The RSB is committed to creating an inclusive and diverse pathway to learning which values partnership and promotes equality of opportunity. It recognises the need to be responsive and customer-focussed and aim to ensure that students and staff are treated with dignity, respect and equality. The RSB recognises the protected characteristics of age, disability, gender reassignment, marriage and civil partnership, pregnancy and maternity, race, religion or belief (including lack of belief), sex and sexual orientation. The RSB continues to meet its statutory obligations and responsibilities under The Equality Act 2010 and Scottish Specific Duties.

The RSB is committed to delivering Contracts that demonstrate and meet its sustainable objectives, driving through positive social, environmental and economic impacts wherever possible. The Colleges operate under the APUC Ltd Supply Chain Code of Conduct which sets out its expected standards for its supply chain in social, ethical and environmental compliance, with contractors also being encouraged to sign up to the APUC Ltd Supply Chain Code of Conduct to assist in achieving its objectives.

The RSB is committed to ensuring there is no modern slavery or human trafficking in our supply chains or in any part of our business. This reflects our commitment to acting ethically and with integrity in all our business relationships.

Health and Safety

The RSB accepts the legal duties of care as set out in the Health and Safety at Work etc., Act 1974 and all other relevant legislation and also our moral and ethical obligations, and the continuous improvement in the management of the health and safety risks to all stakeholders i.e. staff, learners, contractors and visitors. The RSB actively promotes "Healthy Working Lives" and promotes active use of the Occupational Health services on offer.

Data Protection Act 2018 and GDPR

New College Lanarkshire is registered as a Data Controller under the Data Protection Act 2018 (Registration Number Z9194349). The RSB has appointed an independent Data Protection Officer and engages these services via HEFESTIS Ltd {www.hefestis.ac.uk}

Professional Advisors

External Auditors : Mazars LLP Internal Auditors : Wylie & Bisset

Bankers : The Royal Bank of Scotland

Solicitors : Clyde & Co.

Regional Financial Statements for the Year Ended 31st July 2020

Independent auditor's report to the members of the Board of Management of New College Lanarkshire, the Auditor General for Scotland and the Scottish Parliament

Report on the Audit of the Financial Statements

Opinion on Financial Statements

We have audited the financial statements in the annual report and accounts of New College Lanarkshire and its group for the year ended 31st July 2020 under the Further and Higher Education (Scotland) Act 1992 and section 44(1)(c) of the Charities and Trustee Investment (Scotland) Act 2005. The financial statements comprise the Consolidated Statement of Comprehensive Income and Expenditure, Consolidated Statement of Changes in Reserves, Consolidated Balance Sheet, Consolidated Statement of Cash Flows and notes to the financial statements, including a summary of significant accounting policies. The financial reporting framework that has been applied in their preparation is applicable law and United Kingdom Accounting Standards, including Financial Reporting Standard 102 The Financial Reporting Standard applicable in the UK and Republic of Ireland (United Kingdom Generally Accepted Accounting Practice).

In our opinion the accompanying financial statements:

- give a true and fair view in accordance with the Further and Higher Education (Scotland) Act 1992 and directions made thereunder by the Scottish Funding Council of the state of the affairs of the college and its group as at 31st July 2020 and of the surplus for the year then ended;
- have been properly prepared in accordance with United Kingdom Generally Accepted Accounting Practice; and
- have been prepared in accordance with the requirements of the Further and Higher Education (Scotland) Act 1992 and directions made thereunder by the Scottish Funding Council, the Charities and Trustee Investment (Scotland) Act 2005, and regulation 14 of The Charities Accounts (Scotland) Regulations 2006 (as amended).

Basis of opinion

We conducted our audit in accordance with applicable law and International Standards on Auditing (UK) (ISAs (UK)), as required by the <u>Code of Audit Practice</u> approved by the Auditor General for Scotland. Our responsibilities under those standards are further described in the auditor's responsibilities for the audit of the financial statements section of our report. We were appointed by the Auditor General on 31st May 2016. The period of total uninterrupted appointment is five years. We are independent of the college and its group in accordance with the ethical requirements that are relevant to our audit of the financial statements in the UK including the Financial Reporting Council's Ethical Standard, and we have fulfilled our other ethical responsibilities in accordance with these requirements. Non-audit services prohibited by the Ethical Standard were not provided to the college. We believe that the audit evidence we have obtained is sufficient and appropriate to provide a basis for our opinion.

Emphasis of matter – Effect of the COVID-19 pandemic on the valuation of land and buildings and pension fund property assets

We draw attention to Note 26 of the financial statements, which describes the effects of the COVID-19 pandemic on the valuation of the College's Land and Buildings and the valuation of the College and its group's share of Strathclyde Pension Fund's investment property assets. Our opinion is not modified in respect of this matter.

Regional Financial Statements for the Year Ended 31st July 2020

Conclusions relating to going concern basis of accounting

We have nothing to report in respect of the following matters in relation to which the ISAs (UK) require us to report to you where:

- the use of the going concern basis of accounting in the preparation of the financial statements is not appropriate; or
- the college has not disclosed in the financial statements any identified material uncertainties that may
 cast significant doubt about its ability to continue to adopt the going concern basis of accounting for a
 period of at least twelve months from the date when the financial statements are authorised for issue.

Risks of material misstatement

We report in a separate Annual Audit Report, available from the <u>Audit Scotland website</u>, the most significant assessed risks of material misstatement that we identified and our conclusions thereon.

Responsibilities of the Board of Management for the Financial Statements

As explained more fully in the Statement of the Board of Management's Responsibilities, the Board of Management is responsible for the preparation of financial statements that give a true and fair view in accordance with the financial reporting framework, and for such internal control as the Board of Management determines is necessary to enable the preparation of financial statements that are free from material misstatement, whether due to fraud or error.

In preparing the financial statements, the Board of Management is responsible for assessing the ability of the college and its group to continue as a going concern, disclosing, as applicable, matters related to going concern and using the going concern basis of accounting unless deemed inappropriate.

Auditor's responsibilities for the Audit of the Financial Statements

Our objectives are to obtain reasonable assurance about whether the financial statements as a whole are free from material misstatement, whether due to fraud or error, and to issue an auditor's report that includes our opinion. Reasonable assurance is a high level of assurance, but is not a guarantee that an audit conducted in accordance with ISAs (UK) will always detect a material misstatement when it exists. Misstatements can arise from fraud or error and are considered material if, individually or in the aggregate, they could reasonably be expected to influence the economic decisions of users taken on the basis of these financial statements.

The risk of not detecting a material misstatement resulting from fraud is higher than for one resulting from error, as fraud may involve collusion, intentional omissions, misrepresentations, or the override of internal control. The capability of the audit to detect fraud and other irregularities depends on factors such as the skilfulness of the perpetrator, the frequency and extent of manipulation, the degree of collusion involved, the relative size of individual amounts manipulated, and the seniority of those individuals involved. We therefore design and perform audit procedures which respond to the assessed risks of material misstatement due to fraud.

A further description of the auditor's responsibilities for the audit of the financial statements is located on the Financial Reporting Council's website www.frc.org.uk/auditorsresponsibilities. This description forms part of our auditor's report.

Regional Financial Statements for the Year Ended 31st July 2020

Other information in the annual report and accounts

The Board of Management is responsible for the other information in the annual report and accounts. The other information comprises the information other than the financial statements, the audited part of the Remuneration and Staff Report, and our independent auditor's report. Our opinion on the financial statements does not cover the other information and we do not express any form of assurance conclusion thereon except on matters prescribed by the Auditor General for Scotland to the extent explicitly stated later in this report.

In connection with our audit of the financial statements, our responsibility is to read all the other information in the annual report and accounts and, in doing so, consider whether the other information is materially inconsistent with the financial statements or our knowledge obtained in the audit or otherwise appears to be materially misstated. If we identify such material inconsistencies or apparent material misstatements, we are required to determine whether there is a material misstatement in the financial statements or a material misstatement of the other information. If, based on the work we have performed, we conclude that there is a material misstatement of this other information, we are required to report that fact. We have nothing to report in this regard.

Report on regularity of expenditure and income

Opinion on regularity

In our opinion in all material respects the expenditure and income in the financial statements were incurred or applied in accordance with any applicable enactments and guidance issued by the Scottish Ministers.

Responsibilities for regularity

The Board of Management is responsible for ensuring the regularity of expenditure and income. We are responsible for expressing an opinion on the regularity of expenditure and income in accordance with the Public Finance and Accountability (Scotland) Act 2000.

Report on other requirements

Opinions on matters prescribed by the Auditor General for Scotland

In our opinion, the audited part of the Remuneration and Staff Report has been properly prepared in accordance with the Further and Higher Education (Scotland) Act 1992 and directions made thereunder by the Scottish Funding Council.

In our opinion, based on the work undertaken in the course of the audit:

- the information given in the Performance Report for the financial year for which the financial statements are prepared is consistent with the financial statements and that report has been prepared in accordance with the Further and Higher Education (Scotland) Act 1992 and directions made thereunder by the Scottish Funding Council; and
- the information given in the Governance Statement for the financial year for which the financial statements are prepared is consistent with the financial statements and that report has been prepared in accordance with the Further and Higher Education (Scotland) Act 1992 and directions made thereunder by the Scottish Funding Council.

Regional Financial Statements for the Year Ended 31st July 2020

Report on other requirements (Continued)

Matters on which we are required to report by exception

We are required by the Auditor General for Scotland to report to you if, in our opinion:

- adequate accounting records have not been kept; or
- the financial statements and the audited part of the Remuneration and Staff Report are not in agreement with the accounting records; or
- we have not received all the information and explanations we require for our audit
- there has been a failure to achieve a prescribed financial objective.

We have nothing to report in respect of these matters.

Conclusions on wider scope responsibilities

In addition to our responsibilities for the annual report and accounts, our conclusions on the wider scope responsibilities specified in the Code of Audit Practice are set out in our Annual Audit Report.

Use of our report

This report is made solely to the parties to whom it is addressed in accordance with the Public Finance and Accountability (Scotland) Act 2000 and for no other purpose. In accordance with paragraph 120 of the Code of Audit Practice, We do not undertake to have responsibilities to members or officers, in their individual capacities, or to third parties.

Lucy Nutley
For and on behalf of Mazars LLP
Apex 2
97 Haymarket Terrace
Edinburgh
EH12 5HD

Date

Lucy Nutley is eligible to act as an auditor in terms of section 21 of the Public Finance and Accountability (Scotland) Act 2000.

Regional Financial Statements for the Year Ended 31st July 2020

CONSOLIDATED STATEMENT OF COMPREHENSIVE INCOME AND EXPENDITURE For the year ended 31st July 2020

	<u>Note</u>	Region 2020 £'000	College 2020 £'000	Restated Region 2019 £'000	Restated College 2019 £'000
Income					
SFC Grants	2	56,444	41,793	58,521	44,027
Tuition Fees and Education Contracts	3	9,296	6,278	9,686	6,604
Other Income	4	7,495	4,454	7,241	4,769
Donations and endowments	5	-	-	-	-
Investment Income	6	9	6	7	6
Total Income		73,244	52,531	75,455	55,406
Expenditure					
Staff Costs	7	55,539	39,501	50,477	36,165
Exceptional Staff Costs	7	3,078	2,428	3,772	3,131
Other Operating Expenses	8	14,532	11,120	17,460	13,577
Depreciation & Amortisation	11	4,760	3,722	4,720	3,718
Asset Impairment	11	-	-	-	-
Interest and other finance costs	9	371	283	205	131
Total Expenditure		78,280	57,054	76,634	56,722
(Deficit)/Surplus before Other Gains/(Losses)		(5,036)	(4,523)	(1,179)	(1,316)
Exceptional gain on release of Lennartz balance	14	_	-	-	-
Gain/(Loss) on Disposal of Fixed Assets	11	-	-	-	-
(Deficit)/Surplus before Tax		(5,036)	(4,523)	(1,179)	(1,316)
Taxation	10	<u>-</u>			
(Deficit)/Surplus for the Year		(5,036)	(4,523)	(1,179)	(1,316)
Unrealised surplus/(deficit) on revaluation of land and buildings		22,650	22,650	-	-
Actuarial gain/(loss) in respect of pension schemes		(15,759)	(12,975)	(7,481)	(6,149)
Total Comprehensive Income for the Year		1,855	5,152	(8,660)	(7,465)
Represented by:					
Restricted comprehensive income for the year		-	-	-	-
Unrestricted comprehensive income for the year		1,855	5,152	(8,660)	(7,465)
	•	1,855	5,152	(8,660)	(7,465)

In accordance with the Statement of Recommended Practice – Accounting for Further and Higher Education Institutions, Bursary and Discretionary funds have been excluded from the income and expenditure account.

The Statement of Comprehensive Income is prepared under the FE/HE SORP.

Colleges are also subject to Central Government accounting rules but the FE/HE SORP does not permit Colleges to include Government non-cash allocations for depreciation in the Statement of Comprehensive Income. Note 27 provides details of the adjusted operating position on a Central Government accounting basis.

Regional Financial Statements for the Year Ended 31st July 2020

CONSOLIDATED STATEMENT OF CHANGES IN RESERVES

	Income and Expe	nditure Account	Pension Reserve	Revaluation Reserve	Total
REGION	Restricted £'000	Unrestricted £'000	£'000	£'000	£'000
Balance at 1st August 2018 (restated)	4	23,109	(4,809)	40,290	58,594
(Deficit)/Surplus from the income and expenditure statement	-	(1,179)	-	-	(1,179)
Other Comprehensive income	-	(7,481)	-	-	(7,481)
Transfer to pension reserve	-	10,735	(10,735)	-	-
Transfer between revaluation and income and expenditure reserve	-	556	-	(556)	-
Release of restricted funds spent in year	(1)	-	-	-	(1)
	(1)	2,631	(10,735)	(556)	(8,661)
Balance at 31 st July 2019 (restated)	3	25,740	(15,544)	39,734	49,932
(Deficit)/Surplus from the income and	-	(5,036)	-	-	(5,036)
expenditure statement Other Comprehensive income	_	(15,876)	_	_	(15,876)
Other Comprehensive income Transfer to pension reserve	-	19,314	(19,314)	-	(13,676)
Transfer to pension reserve Transfer between revaluation and income and expenditure reserve	-	556	(13,314)	(556)	-
Release of restricted funds spent in year	-	-	-	-	-
Revaluation of land and buildings	-	-	-	22,650	22,650
Total comprehensive income for the year	-	(1,042)	(19,314)	22,095	1,739
Balance at 31 st July 2020	3	24,698	(34,858)	61,829	51,672
	Income and Expe	nditure Account	Pension	Revaluation	Total
COLLEGE	Restricted	Unrestricted	Reserve	Reserve	
COLLEGE	£'000	£′000	£'000	£'000	£'000
Balance at 1st August 2018 (restated)	4	18,381	(3,457)	33,001	47,929
(Deficit)/Surplus from the income and expenditure statement	-	(1,316)	-	-	(1,316)
Other Comprehensive income	-	(6,149)	-	-	(6,149)
Transfer to pension reserve	-	8,715	(8,715)	-	-
Fransfer between revaluation and income and expenditure reserve	-	554	-	(554)	-
Release of restricted funds spent in year	(1)	-	-	-	(1)
Release of restricted funds spent in year	(1)	1,804	(8,715)	(554)	
		1,804 20,185	(8,715)	(554)	(7,466)
Balance at 31 st July 2019 (restated) (Deficit)/Surplus from the income and	(1)				(7,466) 40,463
Balance at 31 st July 2019 (restated) (Deficit)/Surplus from the income and expenditure statement	(1)	20,185			(7,466) 40,463 (4,523)
Balance at 31 st July 2019 (restated) (Deficit)/Surplus from the income and expenditure statement Other Comprehensive income	(1)	20,185			(7,466) 40,463 (4,523)
Balance at 31 st July 2019 (restated) (Deficit)/Surplus from the income and expenditure statement Other Comprehensive income Transfer to pension reserve Transfer between revaluation and income and	(1)	20,185 (4,523) (13,081)	(12,172)		(7,466) 40,463 (4,523)
Balance at 31 st July 2019 (restated) (Deficit)/Surplus from the income and expenditure statement Other Comprehensive income Transfer to pension reserve Transfer between revaluation and income and expenditure reserve Release of restricted funds spent in year	(1)	20,185 (4,523) (13,081) 15,792	(12,172)	32,447	(7,466) 40,463 (4,523) (13,081)
Balance at 31 st July 2019 (restated) (Deficit)/Surplus from the income and expenditure statement Other Comprehensive income Transfer to pension reserve Transfer between revaluation and income and expenditure reserve Release of restricted funds spent in year Revaluation of land and buildings	(1)	20,185 (4,523) (13,081) 15,792	(12,172)	32,447	(7,466) 40,463 (4,523) (13,081) - - - 22,650
Release of restricted funds spent in year Balance at 31st July 2019 (restated) (Deficit)/Surplus from the income and expenditure statement Other Comprehensive income Transfer to pension reserve Transfer between revaluation and income and expenditure reserve Release of restricted funds spent in year Revaluation of land and buildings Total comprehensive income for the year Balance at 31st July 2020	(1)	20,185 (4,523) (13,081) 15,792 554	(12,172) - - (15,792) - -	32,447 - - (554) - 22,650	(1) (7,466) 40,463 (4,523) (13,081) - - 22,650 5,047

Regional Financial Statements for the Year Ended 31st July 2020

CONSOLIDATED BALANCE SHEET as at 31st July 2020

Note Note (Provision of College (Provision					Restated	Restated
From		<u>Note</u>	Region	<u>College</u>	Region	<u>College</u>
Non-Current Assets Fixed Assets 11 173,635 138,624 150,879 115,343 Assets in Course of Construction 11 609 609 2,958 2,958 Assets in Course of Construction 11 609 609 2,958 2,958 Current Assets 11 174,244 139,233 153,837 118,301 Current Assets 8 - 19 11 174,244 17			<u>2020</u>	<u>2020</u>	<u>2019</u>	<u>2019</u>
Time			£'000	£'000	£'000	£'000
Sasets in Course of Construction	Non-Current Assets					
Current Assets 174,244 139,233 153,837 118,301 Stock 8 - 19 11 Trade and Other Debtors- Due Within One Year 13 4,786 3,653 4,538 3,259 Cash and Cash Equivalents 19 7,642 4,753 8,123 5,792 Cash and Cash Equivalents 19 7,642 4,753 8,123 5,792 Cash and Cash Equivalents 14 15,431 12,509 14,551 11,753 Creditors: Amounts Falling Due Within One Year 14 15,431 12,509 14,551 11,753 Net Current Assets/(Liabilities) (2,995) (4,103) (1,871) (2,691) Total Assets Less Current Liabilities 171,249 135,130 151,966 115,610 Creditors: Amounts Falling Due After One Year 15 83,182 60,591 84,897 61,881 Provisions for Liabilities and Charges Early Retirement Pensions 16 1,537 1,065 1,593 1,094 Pension Liability <	Fixed Assets	11	173,635	138,624	150,879	115,343
Current Assets Stock 8 - 19 11	Assets in Course of Construction	11	609	609	2,958	2,958
Current Assets Stock 8 - 19 11						
Stock 8			174,244	139,233	153,837	118,301
Stock 8					<u> </u>	
Trade and Other Debtors – Due Within One Year 13 4,786 3,653 4,538 3,259 Cash and Cash Equivalents 19 7,642 4,753 8,123 5,792 Creditors : Amounts Falling Due Within One Year 14 15,431 12,509 14,551 11,753 Net Current Assets/(Liabilities) (2,995) (4,103) (1,871) (2,691) Total Assets Less Current Liabilities 171,249 135,130 151,966 115,610 Creditors : Amounts Falling Due After One Year 15 83,182 60,591 84,897 61,881 Provisions for Liabilities and Charges 16 1,537 1,065 1,593 1,094 Pension Liability 24 34,858 27,964 15,544 12,172 Net Assets Including Pension Liability 51,672 45,510 49,932 40,463 Unrestricted Reserves Income and Expenditure Reserve - Restricted Reserve 18 3 3 3 3 Unrestricted Reserves 10,000 24,698 18,927 25,740	Current Assets					
Cash and Cash Equivalents 19 7,642 4,753 8,123 5,792 Creditors: Amounts Falling Due Within One Year 14 15,431 12,509 14,551 11,753 Net Current Assets/(Liabilities) (2,995) (4,103) (1,871) (2,691) Total Assets Less Current Liabilities 171,249 135,130 151,966 115,610 Creditors: Amounts Falling Due After One Year 15 83,182 60,591 84,897 61,881 Provisions for Liabilities and Charges Early Retirement Pensions 16 1,537 1,065 1,593 1,094 Pension Liability 24 34,858 27,964 15,544 12,172 Net Assets Including Pension Liability 51,672 45,510 49,932 40,463 Unrestricted Reserves Income and Expenditure Reserve - Restricted Reserve 18 3 3 3 3 Unrestricted Reserves 18 3 3 3 3 3 Income and Expenditure Reserve - Restricted Reserve 18 3 3,9	Stock		8	-	19	11
12,436 8,406 12,680 9,062	Trade and Other Debtors – Due Within One Year	13	4,786	3,653	4,538	3,259
Creditors : Amounts Falling Due Within One Year 14 15,431 12,509 14,551 11,753 Net Current Assets/(Liabilities) (2,995) (4,103) (1,871) (2,691) Total Assets Less Current Liabilities 171,249 135,130 151,966 115,610 Creditors : Amounts Falling Due After One Year 15 83,182 60,591 84,897 61,881 Provisions for Liabilities and Charges 16 1,537 1,065 1,593 1,094 Pension Liability 24 34,858 27,964 15,544 12,172 Net Assets Including Pension Liability 51,672 45,510 49,932 40,463 **Restricted Reserves Income and Expenditure Reserve - Restricted Reserve 18 3 3 3 3 **Unrestricted Reserves 24,698 18,927 25,740 20,185 **Reserve 8evaluation Reserve 61,829 54,544 39,733 32,447 **Pension Reserve 24 (34,858) (27,964) (15,544) (12,172) <td>Cash and Cash Equivalents</td> <td>19</td> <td>7,642</td> <td>4,753</td> <td>8,123</td> <td>5,792</td>	Cash and Cash Equivalents	19	7,642	4,753	8,123	5,792
Net Current Assets/(Liabilities) 15,431 12,509 14,551 11,753 Net Current Assets/(Liabilities) (2,995) (4,103) (1,871) (2,691) Total Assets Less Current Liabilities 171,249 135,130 151,966 115,610 Creditors: Amounts Falling Due After One Year 15 83,182 60,591 84,897 61,881 Provisions for Liabilities and Charges Early Retirement Pensions 16 1,537 1,065 1,593 1,094 Pension Liability 24 34,858 27,964 15,544 12,172 Net Assets Including Pension Liability 51,672 45,510 49,932 40,463 Restricted Reserves Income and Expenditure Reserve - Restricted Reserve 18 3 3 3 3 Unrestricted Reserves 18 3 3 3 3 3 Unrestricted Reserves 24,698 18,927 25,740 20,185 Reserve 24,698 18,927 25,740 20,185 Reserve 24,698 18,927 <td>·</td> <td></td> <td>12,436</td> <td>8,406</td> <td>12,680</td> <td>9,062</td>	·		12,436	8,406	12,680	9,062
Net Current Assets/(Liabilities) 15,431 12,509 14,551 11,753 Net Current Assets/(Liabilities) (2,995) (4,103) (1,871) (2,691) Total Assets Less Current Liabilities 171,249 135,130 151,966 115,610 Creditors: Amounts Falling Due After One Year 15 83,182 60,591 84,897 61,881 Provisions for Liabilities and Charges Early Retirement Pensions 16 1,537 1,065 1,593 1,094 Pension Liability 24 34,858 27,964 15,544 12,172 Net Assets Including Pension Liability 51,672 45,510 49,932 40,463 Restricted Reserves Income and Expenditure Reserve - Restricted Reserve 18 3 3 3 3 Unrestricted Reserves 18 3 3 3 3 3 Unrestricted Reserves 24,698 18,927 25,740 20,185 Reserve 24,698 18,927 25,740 20,185 Reserve 24,698 18,927 <td></td> <td></td> <td></td> <td></td> <td><u> </u></td> <td><u> </u></td>					<u> </u>	<u> </u>
Net Current Assets/(Liabilities) 15,431 12,509 14,551 11,753 Net Current Assets/(Liabilities) (2,995) (4,103) (1,871) (2,691) Total Assets Less Current Liabilities 171,249 135,130 151,966 115,610 Creditors: Amounts Falling Due After One Year 15 83,182 60,591 84,897 61,881 Provisions for Liabilities and Charges Early Retirement Pensions 16 1,537 1,065 1,593 1,094 Pension Liability 24 34,858 27,964 15,544 12,172 Net Assets Including Pension Liability 51,672 45,510 49,932 40,463 Restricted Reserves Income and Expenditure Reserve - Restricted Reserve 18 3 3 3 3 Unrestricted Reserves 18 3 3 3 3 3 Unrestricted Reserves 24,698 18,927 25,740 20,185 Reserve 24,698 18,927 25,740 20,185 Reserve 24,698 18,927 <td>Creditors: Amounts Falling Due Within One Year</td> <td>14</td> <td>15.431</td> <td>12.509</td> <td>14.551</td> <td>11.753</td>	Creditors: Amounts Falling Due Within One Year	14	15.431	12.509	14.551	11.753
Net Current Assets/(Liabilities) (2,995) (4,103) (1,871) (2,691) Total Assets Less Current Liabilities 171,249 135,130 151,966 115,610 Creditors: Amounts Falling Due After One Year 15 83,182 60,591 84,897 61,881 Provisions for Liabilities and Charges Early Retirement Pensions 16 1,537 1,065 1,593 1,094 Pension Liability 24 34,858 27,964 15,544 12,172 Net Assets Including Pension Liability 51,672 45,510 49,932 40,463 Restricted Reserves Income and Expenditure Reserve - Restricted Reserve 18 3 3 3 3 Unrestricted Reserves 18 3 3 3 3 3 Unrestricted Reserves 24,698 18,927 25,740 20,185 Reserve 8evaluation Reserve 61,829 54,544 39,733 32,447 Pension Reserve 24 (34,858) (27,964) (15,544) (12,172)	, , , , , , , , , , , , , , , , , , ,					
Total Assets Less Current Liabilities 171,249 135,130 151,966 115,610 Creditors: Amounts Falling Due After One Year 15 83,182 60,591 84,897 61,881 Provisions for Liabilities and Charges Early Retirement Pensions 16 1,537 1,065 1,593 1,094 Pension Liability 24 34,858 27,964 15,544 12,172 Net Assets Including Pension Liability 51,672 45,510 49,932 40,463 Restricted Reserves Income and Expenditure Reserve - Restricted Reserve 18 3 3 3 3 Unrestricted Reserves 1 24,698 18,927 25,740 20,185 Reserve Reserve 61,829 54,544 39,733 32,447 Pension Reserve 24 (34,858) (27,964) (15,544) (12,172)					= :,555=	
Total Assets Less Current Liabilities 171,249 135,130 151,966 115,610 Creditors: Amounts Falling Due After One Year 15 83,182 60,591 84,897 61,881 Provisions for Liabilities and Charges Early Retirement Pensions 16 1,537 1,065 1,593 1,094 Pension Liability 24 34,858 27,964 15,544 12,172 Net Assets Including Pension Liability 51,672 45,510 49,932 40,463 Restricted Reserves Income and Expenditure Reserve - Restricted Reserve 18 3 3 3 3 Unrestricted Reserves 1 24,698 18,927 25,740 20,185 Reserve Reserve 61,829 54,544 39,733 32,447 Pension Reserve 24 (34,858) (27,964) (15,544) (12,172)	Net Current Assets/(Liabilities)		(2.995)	(4.103)	(1.871)	(2.691)
Creditors : Amounts Falling Due After One Year 15 83,182 60,591 84,897 61,881 Provisions for Liabilities and Charges Early Retirement Pensions 16 1,537 1,065 1,593 1,094 Pension Liability 24 34,858 27,964 15,544 12,172 Net Assets Including Pension Liability 51,672 45,510 49,932 40,463 Restricted Reserves Income and Expenditure Reserve - Restricted Reserve 18 3 3 3 3 Unrestricted Reserves 18 3 3 3 3 3 Unrestricted Reserves 18 3 3 3 3 3 Reserve 61,829 54,544 39,733 32,447 20,185 Revaluation Reserve 61,829 54,544 39,733 32,447 Pension Reserve 24 (34,858) (27,964) (15,544) (12,172)	(102 001 010 10000)		(2)333)	(1,200)	(2)072)	(2)032)
Creditors : Amounts Falling Due After One Year 15 83,182 60,591 84,897 61,881 Provisions for Liabilities and Charges Early Retirement Pensions 16 1,537 1,065 1,593 1,094 Pension Liability 24 34,858 27,964 15,544 12,172 Net Assets Including Pension Liability 51,672 45,510 49,932 40,463 Restricted Reserves Income and Expenditure Reserve - Restricted Reserve 18 3 3 3 3 Unrestricted Reserves 18 3 3 3 3 3 Unrestricted Reserves 18 3 3 3 3 3 Reserve 61,829 54,544 39,733 32,447 20,185 Revaluation Reserve 61,829 54,544 39,733 32,447 Pension Reserve 24 (34,858) (27,964) (15,544) (12,172)	Total Assets Less Current Liabilities		171.249	135.130	151.966	115.610
Provisions for Liabilities and Charges Early Retirement Pensions 16 1,537 1,065 1,593 1,094 Pension Liability 24 34,858 27,964 15,544 12,172 Net Assets Including Pension Liability 51,672 45,510 49,932 40,463 Restricted Reserves Income and Expenditure Reserve - Restricted Reserve 18 3 3 3 3 Unrestricted Reserves 100 me and Expenditure Reserve Excluding Pension 24,698 18,927 25,740 20,185 Reserve Revaluation Reserve 61,829 54,544 39,733 32,447 Pension Reserve 24 (34,858) (27,964) (15,544) (12,172)						
Provisions for Liabilities and Charges Early Retirement Pensions 16 1,537 1,065 1,593 1,094 Pension Liability 24 34,858 27,964 15,544 12,172 Net Assets Including Pension Liability 51,672 45,510 49,932 40,463 Restricted Reserves Income and Expenditure Reserve - Restricted Reserve 18 3 3 3 3 Unrestricted Reserves 100 me and Expenditure Reserve Excluding Pension 24,698 18,927 25,740 20,185 Reserve Revaluation Reserve 61,829 54,544 39,733 32,447 Pension Reserve 24 (34,858) (27,964) (15,544) (12,172)	Creditors : Amounts Falling Due After One Year	15	83.182	60.591	84.897	61.881
Early Retirement Pensions 16 1,537 1,065 1,593 1,094 12,172 119,577 89,620 102,034 75,147 119,577 89,620 102,034 75,147 119,577 89,620 102,034 75,147 119,577 10,672 1	Greaters . Amounts running Due Atter One Year	13	03,102	00,331	01,037	01,001
Early Retirement Pensions 16 1,537 1,065 1,593 1,094 12,172 119,577 89,620 102,034 75,147 119,577 89,620 102,034 75,147 119,577 89,620 102,034 75,147 119,577 10,672 1	Provisions for Liabilities and Charges					
Pension Liability 24 34,858 27,964 15,544 12,172 119,577 89,620 102,034 75,147		16	1.537	1.065	1.593	1.094
119,577 89,620 102,034 75,147	•		·	•	·	
Net Assets Including Pension Liability 51,672 45,510 49,932 40,463 Restricted Reserves Income and Expenditure Reserve - Restricted Reserve Unrestricted Reserves Income and Expenditure Reserve Excluding Pension 24,698 18,927 25,740 20,185 Reserve Revaluation Reserve 61,829 54,544 39,733 32,447 Pension Reserve 24 (34,858) (27,964) (15,544) (12,172)	,					
Restricted Reserves Income and Expenditure Reserve - Restricted Reserve 18 3 3 3 3 3 Unrestricted Reserves Income and Expenditure Reserve Excluding Pension 24,698 18,927 25,740 20,185 Reserve Revaluation Reserve 61,829 54,544 39,733 32,447 Pension Reserve 24 (34,858) (27,964) (15,544) (12,172)			223,377	03,020	202,00	73,217
Restricted Reserves Income and Expenditure Reserve - Restricted Reserve 18 3 3 3 3 3 Unrestricted Reserves Income and Expenditure Reserve Excluding Pension 24,698 18,927 25,740 20,185 Reserve Revaluation Reserve 61,829 54,544 39,733 32,447 Pension Reserve 24 (34,858) (27,964) (15,544) (12,172)	Net Assets Including Pension Liability		51 672	45 510	49 932	40 463
Unrestricted Reserves 18 3 3 3 3 3 Unrestricted Reserves Income and Expenditure Reserve Excluding Pension 24,698 18,927 25,740 20,185 Reserve Revaluation Reserve 61,829 54,544 39,733 32,447 Pension Reserve 24 (34,858) (27,964) (15,544) (12,172)	Net Assets melading rension blashing		31,072	43,310	+3,332	40,403
Unrestricted Reserves 18 3 3 3 3 3 Unrestricted Reserves Income and Expenditure Reserve Excluding Pension 24,698 18,927 25,740 20,185 Reserve Revaluation Reserve 61,829 54,544 39,733 32,447 Pension Reserve 24 (34,858) (27,964) (15,544) (12,172)						
Unrestricted Reserves 18 3 3 3 3 3 Unrestricted Reserves Income and Expenditure Reserve Excluding Pension 24,698 18,927 25,740 20,185 Reserve Revaluation Reserve 61,829 54,544 39,733 32,447 Pension Reserve 24 (34,858) (27,964) (15,544) (12,172)						
Unrestricted Reserves 18 3 3 3 3 3 Unrestricted Reserves Income and Expenditure Reserve Excluding Pension 24,698 18,927 25,740 20,185 Reserve Revaluation Reserve 61,829 54,544 39,733 32,447 Pension Reserve 24 (34,858) (27,964) (15,544) (12,172)	Restricted Reserves					
Unrestricted Reserves Income and Expenditure Reserve Excluding Pension 24,698 18,927 25,740 20,185 Reserve 8evaluation Reserve 61,829 54,544 39,733 32,447 Pension Reserve 24 (34,858) (27,964) (15,544) (12,172)	Nestricted Nestrices					
Unrestricted Reserves Income and Expenditure Reserve Excluding Pension 24,698 18,927 25,740 20,185 Reserve 8evaluation Reserve 61,829 54,544 39,733 32,447 Pension Reserve 24 (34,858) (27,964) (15,544) (12,172)	Income and Expenditure Reserve - Restricted Reserve	18	3	3	3	3
Income and Expenditure Reserve Excluding Pension 24,698 18,927 25,740 20,185 Reserve Revaluation Reserve 61,829 54,544 39,733 32,447 Pension Reserve 24 (34,858) (27,964) (15,544) (12,172)	medite and Expenditure Reserve Restricted Reserve	10	J	J	J	3
Income and Expenditure Reserve Excluding Pension 24,698 18,927 25,740 20,185 Reserve Revaluation Reserve 61,829 54,544 39,733 32,447 Pension Reserve 24 (34,858) (27,964) (15,544) (12,172)						
Reserve 61,829 54,544 39,733 32,447 Pension Reserve 24 (34,858) (27,964) (15,544) (12,172)			24.505	10.007	25.746	20.45-
Revaluation Reserve 61,829 54,544 39,733 32,447 Pension Reserve 24 (34,858) (27,964) (15,544) (12,172)			24,698	18,927	25,740	20,185
Pension Reserve 24 (34,858) (27,964) (15,544) (12,172)			64.006	54544	20.722	22.45=
		2.4	·	•	•	
Iotal Reserves 51,672 45,510 49,932 40,463		24				
	l otal Reserves		51,672	45,510	49,932	40,463

The financial statements on pages 49 to 86 were approved by the Board of Management and signed on its behalf by:

Ronnie Smith, Chair of the Lanarkshire Board. Professor Christopher Moore, Principal and Chief Executive, New College Lanarkshire, Chief Officer, Regional Strategic Body.

Regional Financial Statements for the Year Ended 31st July 2020

CONSOLIDATED STATEMENT OF CASH FLOWS

for the year ended 31st July 2020

for the year ended 31. July 2020	<u>Note</u>	2020	Restated
		2020 £′000	2019 £'000
Cash Flow from Operating Activities			
(Deficit)/Surplus for the year		(5,036)	(1,179)
Adjustment for non-cash items			
Depreciation	11	4,760	4,720
Deferred grant release	17	(2,877)	(2,766)
Decrease/(Increase) in stock		11	1
Decrease/(Increase) in debtors	13	(248)	(220)
(Decrease)/Increase in creditors	14,15	344	3,819
Increase/(Decrease) in provisions	16	(56)	(57)
Increase/(Decrease) in restricted reserves	18	-	-
Pension costs – FRS 102	7,24	3,078	3,076
Net return on pension liability – FRS 102	9,24	360	178
Adjustment for investing or financing activities			
Interest received	6	(9)	(6)
Interest paid	9	11_	26
Net cash inflow from operating activities		338	7,592
Cash flows from investing activities			
Interest received		9	6
Payments made to acquire fixed assets	11	(2,516)	(4,635)
		(2,507)	(4,629)
Cash flows from financing activities			
Interest paid		(11)	(6)
Capital grant funding received in respect of capital expenditure Repayment of Lennartz creditor	17	2,345 -	4,516 -
Repayment of bank loan	15	(646)	(968)
Distribution of restricted fund		-	(1)
		1,688	3,541
(Decrease)/increase in cash and cash equivalents in the year		(481)	6,504
Cash and cash equivalents at beginning of the year	19	8,123	1,619
Cash and cash equivalents at end of the year	19	7,642	8,123

Regional Financial Statements for the Year Ended 31st July 2020

NOTES TO THE FINANCIAL STATEMENTS for the year ended 31st July 2020

1. ACCOUNTING POLICIES

1.01 Basis of Preparation

These financial statements have been prepared in accordance with the Statement of Recommended Practice (SORP): Accounting for Further and Higher Education 2015 and in accordance with Financial Reporting Standard (FRS) 102. They conform to the Accounts Direction issued by the Scottish Funding Council (SFC) on 17th July 2020 and to the accompanying 2019/2020 detailed guidance notes and to direction under the Charities and Trustees Investment (Scotland) Act 2005, and Regulation 14 of The Charities Accounts (Scotland) Regulations 2006. The Colleges are public benefit entities and therefore have applied the relevant public benefit requirements of FRS102. The Consolidated Statement of Income and Expenditure is in respect of continuing activities.

1.02 Basis of Accounting

The financial statements have been prepared in accordance with the historical cost convention modified by the revaluation of certain fixed assets, the going concern concept and the accruals basis.

1.03 Basis of Consolidation

These financial statements combine the consolidated results for New College Lanarkshire and South Lanarkshire College; South Lanarkshire College being assigned to New College Lanarkshire under the Lanarkshire Order. In addition, New College Lanarkshire Board of Management wholly owns Amcol Scotland Limited. Newly acquired subsidiary undertakings are included in the consolidated accounts from the date of acquisition. Intra-group sales and profits are eliminated fully on consolidation. The Colleges have no Students' Unions.

1.04 Recognition of Income

The main annual recurrent allocation from SFC, which is intended to meet recurrent costs, is credited directly to the Consolidated Statement of Comprehensive Income and Expenditure evenly over the year in which it is received.

Tuition fees are credited to the Consolidated Statement of Comprehensive Income and Expenditure in the year in which they are earned.

The Colleges operate a 'fee waiver' policy that provides free access to education to students where they have additional support needs or they are, or their partner is, receiving a form of recognised benefit. Fee waiver funding is received from SFC on an annual recurrent basis.

Government revenue grants are recognised in income over the periods in which the Colleges recognise the related costs for which the grant is intended to compensate. Where part of a government grant is deferred it is recognised as deferred income within creditors and allocated between creditors due within one year and due after more than one year as appropriate.

Regional Financial Statements for the Year Ended 31st July 2020

NOTES TO THE FINANCIAL STATEMENTS for the year ended 31st July 2020

1.04 Recognition of Income (Continued)

Grants from non-government sources are recognised in income when the Colleges are entitled to the income and performance related conditions have been met. This is generally equivalent to the sum of the relevant expenditure incurred during the year and any related contributions towards overhead costs. Income received in advance of performance related conditions being met is recognised as deferred income within creditors and allocated between creditors due within one year and due after more than one year as appropriate.

Capital grants from government sources are recognised in income over the expected useful life of the asset. Other capital grants are recognised in income when the Colleges are entitled to the funds subject to any performance related conditions being met.

All income from short-term deposits is credited to the Consolidated Statement of Income and Expenditure in the period in which it is earned.

Income of a revenue nature from European Structural Funds comprising European Social Funds and European Regional Development Funds is accounted for in the Consolidated Statement of Income and Expenditure to the extent that its recovery is expected with reasonable certainty and where the project has been approved prior to the financial year end and claims made or outstanding relate to the financial year.

For Bursary, Discretionary and EMA Funds, the grants are excluded from the Consolidated Statement of Income and Expenditure as these grants are available solely for students, with the Colleges acting as paying agent. Childcare funds are included in the Consolidated Statement of Income and Expenditure.

1.05 Donations and endowments

Non-exchange transactions without performance related conditions are donations and endowments. Donations and endowments with donor imposed restrictions are recognised in income in the Consolidated Statement of Income and Expenditure (SOCIE) at the point when the Colleges are entitled to the funds. They are subsequently retained within a restricted reserve until such time that expenditure is incurred in line with such restrictions at which point the income is released to unrestricted reserves through a reserves transfer. Donations with no restrictions are recognised in income in the SOCIE when the Colleges are entitled to the funds.

Investment income and appreciation of endowments is recorded in income in the year in which it arises and as either restricted or unrestricted income according to the terms of the restriction applied to the individual endowment fund.

Regional Financial Statements for the Year Ended 31st July 2020

NOTES TO THE FINANCIAL STATEMENTS for the year ended 31st July 2020

1.06 Pensions

Retirement benefits to College employees are provided by the Scottish Teachers' Superannuation Scheme (STSS) and the Strathclyde Pensions Fund (SPF Scheme). These are defined benefit schemes which are externally funded and were contracted out of the State Earnings Related Pension Scheme up to April 2016.

STSS

The Colleges participate in the STSS pension scheme providing benefits based on career average pensionable salary since April 2016 with protection for benefits built up prior to that date. The assets of the scheme are held separately from those of the Colleges. The Colleges are unable to identify their share of the underlying assets and liabilities of the scheme on a consistent and reasonable basis and therefore, as required by paragraph 28.11 of FRS 102, account for the scheme as if it were a defined contribution scheme.

As a result, the amount charged to the Consolidated Statement of Income and Expenditure represents the contributions payable to the scheme in respect of the year, and actuarial losses and gains previously only recognised through reserves.

In the event of staff taking early retirement, the full liability to the Colleges is calculated and charged to the Consolidated Statement of Income and Expenditure in the year of retiral, with a corresponding provision being established in the Balance Sheet.

SPF

The contributions are determined by an actuary on the basis of determined periodic valuations. The amount charged to the Consolidated Statement of Income and Expenditure represents the service cost expected to arise from employee service in the current year, and actuarial losses and gains previously only recognised through reserves.

1.07 Taxation

Both Colleges and the subsidiary company have been registered in the Scottish Charity Register and as such are "charities" within the meaning of section 13 (1) of the Charities and Trustee Investment (Scotland) Act 2005. The Colleges and the subsidiary are recognised as charities by HM Revenue & Customs. They are therefore charities within the meaning of Para 1 of schedule 6 to the Finance Act 2010 and accordingly they are potentially exempt from taxation in respect of income or capital gains received within categories covered by section 478-488 of the Corporation Tax Act 2010 or section 256 of the Taxation of Chargeable Gains Act 1992, to the extent that such income or gains are applied to exclusively charitable purposes.

The Colleges receive no similar exemption in respect of Value Added Tax. The Colleges are exempted from levying VAT on most of the services they provide to students. For this reason the Colleges are generally unable to recover the input VAT they suffer on goods and services purchased.

The subsidiary is not registered for VAT as the business activities are exempt.

Regional Financial Statements for the Year Ended 31st July 2020

NOTES TO THE FINANCIAL STATEMENTS for the year ended 31st July 2020

1.08 Tangible Fixed Assets

Fixed assets are stated at cost or deemed cost less accumulated depreciation. Certain items of fixed assets that had been revalued to fair value on or prior to the date of transition to the 2015 FE/HE SORP are measured on the basis of deemed cost, being the revalued amount at the date of that revaluation.

Where parts of a fixed asset have different useful lives, they are accounted for as separate items of fixed assets.

a) Land and Buildings

Land and buildings are measured using the revaluation model. Under the revaluation model assets are revalued to fair value. New College Lanarkshire and Amcol carry out a full revaluation at least every 5 years, with an interim desktop revaluation during the 5 years, such that the market value is not materially different to the current value. South Lanarkshire College carry out a full revaluation every three years. Depreciation and impairment losses are subsequently charged on the revalued amounts.

Costs incurred in relation to land and buildings after initial purchase or construction, and prior to valuation, are capitalised to the extent that they increase the expected useful future benefits to the Colleges.

Feuhold land associated with the buildings and undeveloped feuhold land are not depreciated as they are considered to have indefinite lives. Feuhold buildings are depreciated over the remaining useful economic life to the Colleges from the previous revaluation date on a straight line basis, based on the revalued amount.

No depreciation is charged on assets in the course of construction.

b) Plant and Equipment

For College accounts, single items of plant and equipment costing less than £10,000 are written off to the Consolidated Statement of Income and Expenditure in the year of purchase. This figure is £1,000 for the subsidiary. However as part of the uniform Group accounting policies review, the impact upon the accounts is immaterial.

The cost of long-term and routine corrective maintenance is charged to the Consolidated Statement of Income and Expenditure as it is incurred.

1.09 Leased Assets

Costs in respect of operating leases are charged on a straight-line basis over the lease term. Any lease premiums or incentives are spread over the minimum lease term.

Leasing agreements, which transfer to the Colleges substantially all the risks and rewards of ownership of an asset, are treated as if the asset had been purchased outright. The assets are included in fixed assets and the corresponding lease liabilities are initially recognised at an amount equal to the lower of their fair value and the present value of the minimum lease payments at inception of the lease.

Regional Financial Statements for the Year Ended 31st July 2020

NOTES TO THE FINANCIAL STATEMENTS for the year ended 31st July 2020

1.09 Leased Assets (Continued)

Minimum lease payments are apportioned between the finance charge and the reduction of the outstanding liability. The finance charge is allocated to each period during the lease term so as to produce a constant periodic rate of interest on the remaining balance of the liability.

1.10 Depreciation

Depreciation is provided at the following rates:

Land and Buildings	1% - 10%	straight line
Short Leasehold	5%	straight line
Plant, Equipment and Vehicles	4% - 33%	straight line

College buildings are depreciated using rates determined by component accounting exercises.

Land is not depreciated unless there is a permanent diminution in its value.

No depreciation is charged on assets under construction, until such time as they are brought into use.

Assets that are held under hire purchase contracts, which have the characteristics of finance leases, are depreciated over their useful lives.

1.11 Investments

The investment in the subsidiary company is held as a fixed asset, and stated at the lower of cost and market value.

1.12 Cash and cash equivalents

Cash includes cash in hand, deposits repayable on demand and overdrafts. Deposits are repayable on demand if they are in practice available within 24 hours without penalty.

1.13 Provisions, contingent liabilities and contingent assets

Provisions are recognised in the financial statements when:

- a) The Colleges have a present obligation (legal or constructive) as a result of a past event;
- b) It is probable that an outflow of economic benefits will be required to settle the obligation; and
- c) A reliable estimate can be made of the amount of the obligation.

The amount recognised as a provision is determined by discounting the expected future cash flows at a pre-tax rate that reflects risks specific to the liability.

A contingent liability arises from a past event that gives the Colleges a possible obligation whose existence will only be confirmed by the occurrence or otherwise of uncertain future events not wholly within the control of the Colleges. Contingent liabilities also arise in circumstances where a provision would otherwise be made but either it is not probable that an outflow of resources will be required or the amount of the obligation cannot be measured reliably.

Regional Financial Statements for the Year Ended 31st July 2020

NOTES TO THE FINANCIAL STATEMENTS for the year ended 31st July 2020

1.13 Provisions, contingent liabilities and contingent assets (Continued)

A contingent asset arises where an event has taken place that gives the Colleges a possible asset whose existence will only be confirmed by the occurrence or otherwise of uncertain future events not wholly within the control of the Colleges.

Contingent assets and liabilities are not recognised in the Balance Sheet but are disclosed in the notes.

1.14 Reserves

Reserves are classified as restricted or unrestricted. Restricted reserves include balances where the donor has designated a specific purpose and therefore the College is restricted in the use of these funds.

Regional Financial Statements for the Year Ended 31st July 2020

NOTES TO THE FINANCIAL STATEMENTS for the year ended 31st July 2020

2. SCOTTISH FUNDING COUNCIL GRANTS				
	Region 2020 £'000	<u>College</u> <u>2020</u> £'000	Region 2019 £'000	<u>College</u> <u>2019</u> £'000
SFC FE Recurrent Grant (including fee waiver)	48,854	35,716	47,710	34,995
Childcare grant	2,004	1,720	2,464	2,098
Strategic grant	-	-	2,600	2,600
Voluntary Severance grant	-	-	697	697
Other SFC grants	2,922	2,342	2,497	1,701
Release of deferred SFC capital grants	2,664	2,015	2,553	1,936
	56,444	41,793	58,521	44,027
3. TUITION FEES AND EDUCATION CONTRACTS				
	Region 2020 £'000	<u>College</u> <u>2020</u> £'000	Region 2019 £'000	College 2019 £'000
FE Fees – UK	1,881	1,015	2,043	1,060
FE Fees – Non EU	31	4	4	4
HE Fees	4,770	3,439	4,717	3,454
SDS contracts	805	383	907	529
Other Contracts	1,809	1,437	2,015	1,557
_	9,296	6,278	9,686	6,604
4. OTHER INCOME				
	Region 2020 £'000	<u>College</u> <u>2020</u> £'000	Region 2019 £'000	<u>College</u> <u>2019</u> £'000
European funds	825	825	1,184	1,184
Other grant income	59	59	26	26
Government Grant Income (HMRC JRS grant)	890	426	-	-
Other revenue grants	34	34	56	42
Residences and catering	1,162	1,162	1,538	1,538
Other income generating activities	269	269	292	292
Other income	873	824	958	925
Other income – Nurseries	3,171	753	2,975	660
Release of deferred capital grants	212	102	212	102
_	7,495	4,454	7,241	4,769

Regional Financial Statements for the Year Ended 31st July 2020

NOTES TO THE FINANCIAL STATEMENTS for the year ended 31st July 2020

5. DONATIONS

	Region 2020 £'000	<u>College</u> <u>2020</u> £'000	<u>Region</u> <u>2019 £′000</u>	<u>College</u> <u>2019</u> £'000
Donations with restrictions	-	-	-	-
Unrestricted donations				
	-	-	-	-

6. INVESTMENT INCOME

Region	<u>College</u>	<u>Region</u>	<u>College</u>
<u>2020</u>	<u>2020</u>	<u>2019</u>	<u>2019</u>
£'000	£'000	£'000	£'000
9	6	7	6
-	-	-	-
9	6	7	6
	2020 £'000	2020 2020 £'000	2020 2020 2019 £'000 £'000 £'000

7. STAFF COSTS

7.01 Staff Numbers:

The average number of persons (including senior post holders) employed by the Region during the period,	<u>2020</u> Number	2019 Number
expressed as full-time equivalents, was :	Number	Number
Teaching staff	594	583
Teaching support	127	120
Administration and central services	243	236
Premises	62	64
Catering and residences	30	35
Other College expenditure	8	8
Nursery (Subsidiary)	139	140
Total	1,203	1,186
Analysed as:		
Staff on permanent contracts	1,107	1,118
Staff on temporary contracts	96	68
Total	1,203	1,186

7.02 Staff Costs for the Above Persons:

2019
<u> </u>
'000
879
778
508
165
2

Regional Financial Statements for the Year Ended 31st July 2020

NOTES TO THE FINANCIAL STATEMENTS for the year ended 31st July 2020

7.02 Staff Costs for the Above Persons (Continued)

	<u>2020</u>	<u>2019</u>
	£'000	£'000
Region Details Being :	22.545	
Teaching staff	32,646	28,937
Teaching support	4,869	4,550
Administration and central services	12,390	11,478
Premises Catagina and position and	1,805	1,797
Catering and residences	840	918
Other College expenditure	254	257
Nursery	2,735	2,540
	55,539	50,477
Code of all days as assessed		606
Costs of voluntary severance	- 2.070	696
Pension fund adjustment	3,078	3,076
	3,078	3,772
Gross Staff Costs	58,617	54,249
	<u>2020</u>	<u>2019</u>
	£'000	£'000
Staff on permanent contracts	49,938	45,884
Staff on temporary contracts	5,601	4,593
Stan on temporary contracts	3,001	7,333
Total	55,539	50,477
Exceptional staff costs	3,078	3,772
Gross Staff Costs	58,617	54,249
		<u> </u>

The Chair of the Board of Management received a payment in the range £20,000 to £25,000 (2019 £0 to £15,000) for time spent on Regional business. The members of the Board of Management other than the Chair, the Principals and staff members did not receive any payment from the Colleges other than the reimbursement of travel and subsistence expenses incurred in the course of their duties.

Overseas Travel

The cost of overseas trips undertaken by Colleges staff in the year was £28k (2019 £26k). These were all funded via European funded staff programmes or international partnership grants.

Regional Financial Statements for the Year Ended 31st July 2020

NOTES TO THE FINANCIAL STATEMENTS for the year ended 31st July 2020

7.03 Higher Paid Members of Staff

The number of higher paid members of staff, including the Principals, who received annual emoluments, including benefits in kind and excluding pension contributions, in the following ranges was:

	<u>2020</u>	<u>2019</u>
	Number	Number
£60,001 to £70,000	8	7
£70,001 to £80,000	7	8
£80,001 to £90,000	2	-
£90,001 to £100,000	4	3
£100,001 to £110,000	-	-
£110,001 to £120,000	-	-
£120,001 to £130,000	-	-
£130,001 to £140,000	-	-
£140,001 to £150,000	-	2

All higher paid staff members are ordinary members of the appropriate pension scheme and employer's College contributions are paid at the same rate as for other members of staff.

7.04 Senior post-holders' emolume	ents	No.	No.
The number of senior post-holders, in	cluding the Principals was:	21	20
Senior post-holders are defined as an contributions and employers' nationa	•	al emoluments exclu	ding pension
		<u>2020</u>	2019
		£'000	£'000
Senior post-holders' emoluments are	e made up as follows:		
Salaries		1,602	1,679
Benefits in kind		-	-
Pension contributions		328	293
		1.930	1.972

The above emoluments include amounts payable to the Principals, who are the highest paid senior post-holders in each College.

	<u>2020</u>	<u>2019</u>
	£'000	£'000
Remuneration:		
New College Lanarkshire Principal	95	142
South Lanarkshire College Principal	140	142
Benefits in kind:		
New College Lanarkshire Principal	-	-
South Lanarkshire College Principal		
	235	284
Pension contributions:		
New College Lanarkshire Principal	22	24
South Lanarkshire College Principal	28	24
	50	48

Regional Financial Statements for the Year Ended 31st July 2020

NOTES TO THE FINANCIAL STATEMENTS for the year ended 31st July 2020

7.04 Senior post-holders' emoluments (Continued)

The Principals are both ordinary members of the Scottish Teachers Superannuation Scheme. The Colleges' contributions to the scheme are paid at the same rate as for other members of the academic staff.

The Principals and 13 other senior post-holders were members of the Scottish Public Pensions Agency and another 6 senior post-holders were members of the Local Government Pension Scheme. All pension contributions were paid at the same rate as for other members of staff.

8. ANALYSIS OF OTHER OPERATING EXPENSES BY ACTIVITY

	Region 2020 £'000	<u>College</u> <u>2020</u> £'000	Region 2019 £'000	<u>College</u> <u>2019</u> £'000
Teaching Activities	2,667	1,629	3,755	2,683
Childcare	1,822	1,757	2,491	2,117
Residences and Catering	551	551	674	674
Premises	4,144	2,909	5,043	3,496
Administration and Central Services	4,674	3,754	4,802	4,104
Nursery	35	35	20	20
Other Expenses	639	485	675	483
	14,532	11,120	17,460	13,577
	Region 2020	College 2020	Region 2019	College 2019
	£'000	£'000	£'000	£′000
Auditor's remuneration (including irrecoverable VAT):				
External Audit	66	47	71	46
Internal Audit	57	37	51	37
Other services provided by :				
External Auditors	12	-	12	-
Internal Audit	10	10	10	10
Hire of other assets - operating leases				
Equipment	175	75	176	76
Buildings	120	40	130	50
9. INTEREST PAYABLE				
	<u>Region</u> <u>2020</u>	<u>College</u> <u>2020</u>	Region 2019	<u>College</u> <u>2019</u>
	£'000	£′000	£'000	£'000
Pension Finance Costs (note 24)	360	283	178	131
Other Interest Payable	11		27	
Total Cost	371	283	205	131

Regional Financial Statements for the Year Ended 31st July 2020

NOTES TO THE FINANCIAL STATEMENTS for the year ended 31st July 2020

10. TAXATION

The Board of Management does not believe that the Regional Strategic Body was liable for any corporation tax arising out of its activities during the period.

11. FIXED ASSETS

FIXED ASSETS - REGION

	Land & Buildings	Short Leasehold	Plant, Equipment and Vehicles	Total
COST	£'000	£'000	£'000	£'000
Restated as at 1st August 2019	154,853	114	8,321	163,288
Additions	4,561	-	304	4,865
Revaluation	15,758	-	-	15,758
Impairment				
As at 31 st July 2020	175,172	114	8,625	183,911
DEPRECIATION				
Restated as at 1 st August 2019	5,584	46	6,779	12,409
Provided during period	4,258	5	497	4,760
Revaluation	(6,893)	-	-	(6,893)
As at 31 st July 2020	2,949	51	7,276	10,276
NET BOOK VALUE				
As at 31 st July 2020	172,223	63	1,349	173,635
Restated as at 1 st August 2019	149,269	68	1,542	150,879

Included in Land and Buildings is land at a value of £4,000k which is not depreciated.

The balances as 1st August 2019 have been restated to reflect a prior year adjustment. Further details can be found in note 28.

New College Lanarkshire properties were revalued by Ryden at 31st August 2020 using depreciated replacement cost.

South Lanarkshire College properties were revalued by Gerald Eve LLP at 31st July 2018 using depreciated replacement cost.

Amcol Scotland Limited properties were revalued using market values by Whyte & Barrie at 31st July 2017.

The net book value of Plant, Equipment and Vehicles includes an amount of £Nil (2019: £Nil) in respect of assets held under finance leases and hire purchase contracts.

Regional Financial Statements for the Year Ended 31st July 2020

NOTES TO THE FINANCIAL STATEMENTS for the year ended 31st July 2020

11. FIXED ASSETS (Continued)

FIXED ASSETS - COLLEGE

IXED ASSETS - COLLEGE			
	Land & Buildings	Plant, Equipment and Vehicles	Total
COST	£'000	£'000	£'000
Restated at 1st Aug 2019	118,215	4,104	122,319
Additions	4,334	18	4,352
Revaluation Impairment	15,758 -	-	15,758 -
As at 31 st July 2020	138,307	4,122	142,429
DEPRECIATION			
Restated at 1st Aug 2019	3,381	3,595	6,976
Provided during period Disposals	3,512 -	210 -	3,722 -
Revaluation	(6,893)	-	(6,893)
As at 31 st July 2020	-	3,805	3,805
NET BOOK VALUE			
As at 31 st July 2020	138,307	317	138,624
Restated at 1 st Aug 2019	114,834	509	115,343
ASSETS IN THE COURSE OF CONSTRUCTION (REGION AND COLLEGE)	Land & Buildings	Plant, Equipment and Vehicles	Total
COST OR VALUATION	£′000	£'000	£'000
As at 1 st August 2019	2,941	17	2,958
Additions	590	-	590
Transfer to Assets	(2,939)	-	(2,939)
As at 31 st July 2020	592	17	609
DEPRECIATION			
As at 1st August 2019	-	-	-
Provided during period	-	-	-
As at 31 st July 2020	-		-
Net Book Value			
As at 31st July 2020	592	17	609
As at 1 st August 2019	2,941	17	2,958

Regional Financial Statements for the Year Ended 31st July 2020

NOTES TO THE FINANCIAL STATEMENTS for the year ended 31st July 2020

Land and Buildings Assets in the Course of Construction relate to a programme of Very High Priority Maintenance, College wide. Plant, Equipment and Vehicles Assets in the Course of Construction related to a College wide Estates helpdesk system. These assets are not depreciated until fully capitalised.

Had the assets not been revalued, Land and Buildings and Plant, Equipment and Vehicles would have had a historic net book value of £139,232k (2018/19 £99,709k).

Regional Financial Statements for the Year Ended 31st July 2020

NOTES TO THE FINANCIAL STATEMENTS for the year ended 31st July 2020

12. INVESTMENTS

	Region	<u>College</u>	Region	<u>College</u>
	2020	<u>2020</u>	2019	<u>2019</u>
	£'000	£'000	£′000	£'000
Investment in Subsidiary	-	-	-	-

On 31st December 2008, 100% of the share capital of Amcol Scotland Limited at 10,000 £1.00 shares was transferred to Motherwell College for nil consideration. The shares were subsequently transferred to New College Lanarkshire upon legal formation. In the year to 31st July 2020, Amcol Scotland Limited made a surplus of £148k on a turnover of £2,887k net of intercompany transactions, and had net assets of £1,806k. The principal trading activity of the subsidiary is the Provision of Nursery Education.

13. TRADE AND OTHER DEBTORS

	Region 2020 £'000	<u>College</u> <u>2020</u> £'000	Region 2019 £'000	<u>College</u> <u>2019</u> £'000
Amounts falling due within one year:				
Trade debtors	1,047	871	861	407
Other debtors	29	-	11	-
Prepayments and accrued income	3,321	2,777	2,473	2,042
SFC loan funding	-	-	646	646
European funding	389	5	547	164
	4,786	3,653	4,538	3,259

14. CREDITORS: AMOUNTS FALLING DUE WITHIN ONE YEAR

	<u>Region</u>	<u>College</u>	Region	<u>College</u>
	<u>2020</u>	<u>2020</u>	<u>2019</u>	<u>2019</u>
	£'000	£'000	£'000	£′000
Bank loans and overdrafts	-	-	646	646
Trade creditors	425	324	600	558
Social security and other taxation payable	947	908	1,319	1,041
Accruals and deferred income	5,981	4,747	5,427	4,402
Deferred income – restricted	1,361	1,012	1,933	1,548
Bursaries and Access funds for future disbursement	1,622	1,262	273	224
Deferred capital grants (note 18)	3,852	3,100	2,669	1,925
Subsidiary loan	-	-	-	-
Other creditors	1,243	1,156	1,684	1,409
	15,431	12,509	14,551	11,753

SFC make non-recurrent grants to the Colleges with restrictions on use. These are generally in respect of estates and maintenance requirements. An element of this allocation has been carried forward under "Deferred Income – restricted" and will be used for future projects.

Regional Financial Statements for the Year Ended 31st July 2020

NOTES TO THE FINANCIAL STATEMENTS for the year ended 31st July 2020

15. CREDITORS: AMOUNTS FALLING DUE AFTER MORE T	THAN ONE YEAR
---	---------------

	Region	<u>College</u>	Region	<u>College</u>
	<u>2020</u>	<u>2020</u>	<u> 2019</u>	<u>2019</u>
	£′000	£'000	£′000	£'000
Deferred capital grants (note 17)	83,182	60,591	84,897	61,881
As at 31 st July 2020	83,182	60,591	84,897	61,881

16. PROVISIONS FOR LIABILITIES AND CHARGES

REGION Early Retirement Pension Provision	Pension Provision for SPF Scheme £'000	Pension Provision for STSS £'000	Total £'000
As at 1 st August 2019	16	1,577	1,593
Payments made during the year Revaluation adjustment	(3)	(99) 46	(102) 46
As at 31 st July 2020	13	1,524	1,537
COLLEGE	Pension Provision for	Pension Provision for	Total
Early Retirement Pension Provision	SPF Scheme £'000	STSS £'000	£'000
As at 1 st August 2019	-	1,094	1,094
Payments made during the year Revaluation adjustment	-	(69) 40	(69) 40
As at 31st July 2020		1,065	1,065

The STSS pension provision has been revalued using actuarial tables supplied by SFC. The net interest rate applied was 0% (2019 0%) as advised by SFC.

New College Lanarkshire use Hymans Robertson to actuarially compute their SPF Scheme liability and account for this as part of the Pension Liability in note 24. South Lanarkshire College have fewer Early Retirement Provisions and accordingly perform their own accrual computations and report this liability separately along with Provisions for the STSS.

Regional Financial Statements for the Year Ended 31st July 2020

NOTES TO THE FINANCIAL STATEMENTS for the year ended 31st July 2020

17. DEFERRED CAPITAL GRANTS

17. DEFERRED CAPITAL GRANTS				
REGION	SFC £'000	ESF £'000	Other £'000	Total £'000
	2 000	2 000	2 000	2 000
As at 1 st August 2019				
Land and Buildings	79,708	6,018	906	86,632
Equipment	934		<u> </u>	934
	80,642	6,018	906	87,566
Cash Received	2 24 2			2 242
Land and Buildings	2,219 126	-	-	2,219
Equipment	120	-	-	126
Grants Released				
Land and Buildings	(2,365)	(210)	(24)	(2,599)
Equipment	(278)	-	-	(278)
• •	, ,			, ,
As at 31 st July 2020	80,344	5,808	882	87,034
Being:				
Land and Buildings	79,562	5,808	882	86,252
Equipment	782	<u> </u>	<u> </u>	782
	80,344	5,808	882	87,034
Due within one year	3,640	191	21	3,852
Due after more than one year	76,704	5,617	861	83,182
bue after more than one year	70,704	3,017		03,102
	SFC	ESF	Other	Total
COLLEGE	£'000	£'000	£'000	£'000
As at 1 st August 2019				
Land and Buildings	61,044	1,600	906	63,550
Equipment	256		<u> </u>	256
	61,300	1,600	906	63,806
Cash Received/(Repaid)	2 002			2 222
Land and Buildings	2,003	-	-	2,003
Equipment	-	-	-	-
Grants Released				
Land and Buildings	(1,891)	(100)	(24)	(2,015)
Equipment				
Equipment	(103)	-	-	(103)
		1.500		
As at 31 st July 2020	61,309	1,500	882	63,691
As at 31 st July 2020 Being:	61,309			63,691
As at 31 st July 2020 Being: Land and Buildings	61,309 61,156	1,500	882	63,691 63,538
As at 31 st July 2020 Being:	61,309 61,156 153	1,500	882	63,691 63,538 153
As at 31 st July 2020 Being: Land and Buildings	61,309 61,156			63,691 63,538
As at 31st July 2020 Being: Land and Buildings Equipment	61,309 61,156 153	1,500	882	63,691 63,538 153 63,691
As at 31 st July 2020 Being: Land and Buildings	61,309 61,156 153 61,309	1,500 - 1,500	882 - 882	63,691 63,538 153

Regional Financial Statements for the Year Ended 31st July 2020

NOTES TO THE FINANCIAL STATEMENTS for the year ended 31st July 2020

18. RESTRICTED RESERVES (REGION AND COLLEGE)

	2020 £′000	2019 £'000
As at 1 st August 2019	3	4
Add : Grant received	-	-
Less: Disbursed to Students during year	-	(1)
As at 31 st July 2020	3	3

Grants received by New College Lanarkshire for the James A. Cuthbertson's Trust Prizes Fund remain to be disbursed at year end. This trust provides for a prize for the best male and female students on day release courses for technical apprentices in Engineering.

19. CASH AND CASH EQUIVALENTS

	Region 2020	<u>College</u> <u>2020</u>	Region 2019	<u>College</u> <u>2019</u>
	£'000	£'000	£'000	£'000
Cash and cash equivalents	8,123	5,792	1,619	697
Overdrafts	-	5,732	1,019	037
As at 1 st August 2019	8,123	5,792	1,619	697
Cash flows	(481)	(1,039)	6,504	5,095
Cash and cash equivalents Overdrafts	7,642	4,753	8,123	5,792
As at 31 st July 2020	7,642	4,753	8,123	5,792
Being:				
College funds	5,180	3,251	7,158	5,637
Student Support funds	1,502	1,502	155	155
Nursery	960		810	
	7,642	4,753	8,123	5,792

20. CAPITAL AND OTHER COMMITMENTS

At 31st July 2020 the Region (and College) had £164k in capital commitments (2019: £286K) for various Very High Priority Maintenance projects relating to cross campus classroom/office upgrades.

Regional Financial Statements for the Year Ended 31st July 2020

NOTES TO THE FINANCIAL STATEMENTS for the year ended 31st July 2020

21. CONTINGENT LIABILITIES

There were no contingent liabilities at the year end. New College Lanarkshire had a loan facility arranged with Lloyds TSB for £8,700k. The balance of £646k was fully paid at March 2020. The SFC had given a guarantee to the bank to cover all costs associated with the loan, fully negating any risk to the College. This related to the former Coatbridge College.

22. LEASE OBLIGATIONS

The net operating lease obligations are:

	Region 2020	<u>College</u> <u>2020</u>	<u>Region</u> 2019	<u>College</u> <u>2019</u>
	£'000	£'000	£'000	£'000
Land and Buildings				
One year or less	120	40	130	50
Over one and under five years	322	-	322	-
Over five years	482	-	563	-
	924	40	1,015	50
Office Equipment				
One year or less	41	4	161	83
Over one and under five years	4	-	55	18
Over five years	-	-	-	-
	45	4	216	101

23. POST BALANCE SHEET EVENTS

On the 9th November 2020 at a special meeting of the Board of Management, the recommendation of the Scottish Funding Council to resolve the Regional Strategic Body with the Colleges operating as separate entities was accepted.

On the 31st August 2020, the College was advised of confirmation of insurance cover being in place for the COVID-19 pandemic as a "Notifiable Disease". Insurance cover can extend up to £1m and, to date, two separate payments of £100k have been received.

Regional Financial Statements for the Year Ended 31st July 2020

NOTES TO THE FINANCIAL STATEMENTS for the year ended 31st July 2020

24. PENSION SCHEMES

The Colleges' employees belong to one of two principal pension schemes, the Scottish Teachers Superannuation Scheme (STSS) and the Strathclyde Pension Fund (SPF) scheme, which are of the defined benefit type. The STSS is a notional fund and there are specific regulations regarding the basis on which the actuarial valuation should be carried out. The assets of the SPF scheme are held in a separate, trustee-administered fund.

	<u>Region</u> <u>2020</u>	<u>College</u> <u>2020</u>	Region 2019	<u>College</u> <u>2019</u>
Total Pension Cost for the Year	£'000	£'000	£'000	£'000
Teachers' Pension Scheme : Contributions paid Local Government Pension Scheme:	5,429	4,011	3,710	2,747
Contributions paid	2,258	1,716	2,218	1,716
Contributions paid (unfunded)	45	45	45	45
Pension fund adjustment	2,428	2,428	2,435	2,435
Charge to the Statement of Comprehensive Income	4,731	4,189	4,698	4,196
Total Pension Cost for Year within staff costs	10,160	8,200	8,408	6,943

The pension costs are assessed in accordance with the advice of independent qualified actuaries. The latest published formal actuarial valuation of the STSS was 31st March 2016 and of the SPF 31st March 2017.

Contributions amounting to £754k (2019 £866k) for the Region, £754k (2019 £653k) for the College, were payable to the schemes at 31st July and are included within creditors.

Scottish Teachers Superannuation Scheme (STSS)

The Scottish Teachers Superannuation Scheme is a statutory, contributory, defined benefit scheme, governed by the Teachers' Pension Scheme (Scotland) Regulations 2014. These regulations apply to teachers in schools and other educational establishments in Scotland that are maintained by local authorities. In addition, teachers in many independent and voluntary-aided schools and teachers and lecturers in some establishments of further and higher education may be eligible for membership. Membership is automatic for full-time teachers and lecturers, and from 1st January 2007 automatic for teachers and lecturers in part-time employment following appointment or a change of contract. Teachers and lecturers are able to opt out of the STSS.

The Teachers' Pension Budgeting and Valuation Account

Although members may be employed by various bodies, their retirement and other pension benefits are set out in regulations made under the Superannuation Act 1972 and are paid by public funds, provided by Parliament.

Regional Financial Statements for the Year Ended 31st July 2020

NOTES TO THE FINANCIAL STATEMENTS for the year ended 31st July 2020

24. PENSION SCHEMES (Continued)

The Teachers' Pension Budgeting and Valuation Account (Continued)

The STSS is an unfunded scheme and members contribute on a "pay as you go" basis – these contributions along with those made by employers are credited to the Exchequer under arrangements governed by the above Act.

The Teachers' Pension Regulations 2010 require an annual account, the Teachers' Pension Budgeting and Valuation Account, to be kept of receipts and expenditure (including the cost of pension increases). From 1st April 2001 the Account has been credited with a real rate of return which is equivalent to assuming that the balance in the Account is invested in notional investments that produce that real rate of return.

Valuation of the Teachers' Pension Scheme

The latest published actuarial review of the STPS was carried out as at 31st March 2016 and in accordance with the Public Service Pensions (Valuations and Employer Cost Cap) Directions 2014, as amended, completed on 18th February 2019. The key results of the valuation are:

- The employer contribution rate was set at 23% from 1st September 2019; it was previously 17.2% of pensionable pay. While the employee rate applied is a variable, it will provide an actuarial yield of 9.6% of pensionable pay;
- At the last valuation a shortfall of £1.3 billion was identified in the notional fund which will be repaid
 by a supplementary rate of 4.3% of employers' pension contributions for fifteen years from 1st April
 2019 although the increase was not implemented until 1st September 2019. This contribution is
 included in the 23% employers' contribution rate;

A full copy of the valuation report and supporting documentation can be found on the Scottish Public Pensions Agency website at the following location:

http://www.sppa.gov.uk/index.php?option=com_content&view=article&id=989:valuations&catid=164:stss-scheme&itemid=1664

Scheme Changes

Following the Hutton report in March 2011 and the subsequent consultation with trade unions and other representative bodies on reform of the STSS, the Scottish Government published a Framework Document setting out the design for a reformed STSS to be implemented from 1st April 2015.

The key provisions of the reformed scheme include: a pension based on career average earnings; an accrual rate of 1/57th; and a Normal Pension Age equal to State Pension Age, but with options to enable members to retire earlier or later than their Normal Pension Age. Importantly pension benefits built up before 1st April 2015 will be fully protected.

In addition the Proposed Final Agreement includes a Government commitment that those within 10 years of Normal Pension Age on 1st April 2012 will see no change to the age at which they can retire, and no decrease in the amount of pension they receive when they retire. There will also be further transitional protection, tapered over a three and a half year period, for people who would fall up to three and a half years outside of the 10 year protection.

Regional Financial Statements for the Year Ended 31st July 2020

NOTES TO THE FINANCIAL STATEMENTS for the year ended 31st July 2020

24. PENSION SCHEMES (Continued)

Scheme Changes (Continued)

Regulations giving effect to a reformed Teachers' Pension Scheme came into force on 1st April 2014 and the reformed scheme commenced on 1st April 2015.

The pension costs paid to STSS in the year amounted to £7,616k for the Region (2019 £5,854k) £5,566k (2019 £4,326k) for the College. The employer's contributions totalled £5,339k (College £3,921k) and employees' contributions totalled £2,277k (College £1,645k).

FRS 102 (28)

Under the definitions set out in FRS 102 (28.11), the STSS is a multi-employer pension plan. The Colleges are unable to identify their share of the underlying assets and liabilities of the plan.

Accordingly the Colleges have taken advantage of the exemption in FRS102 and have accounted for their contributions to the scheme as if it were a defined-contribution plan. The Colleges have set out above the information available for the plan and the implications for the Colleges in terms of the anticipated contribution rates.

Strathclyde Pension Fund (SPF)

The Strathclyde Pension Fund is a statutory multi-employer defined benefit scheme. It is administered by Glasgow City Council in accordance with the Local Government Pension Scheme (Scotland) Regulations 2014.

The total contributions made for the year ended 31^{st} July 2020 were £3,069k (2019 £2,893k) for the Region, £2,358k (2019 £2,242k) for the College. The employer's contributions totalled £2,339k (College £1,794k) and employees' contributions totalled £730k (College £564k). The agreed contribution rates for future years are 19.3% for employers and range from 5.5% to 11.9% for employees, depending on salary.

Principal Actuarial Assumptions

The following information is based upon a full actuarial valuation of the fund at 31st March 2017 updated to 31st July 2020 by a qualified independent actuary.

	31 st July 2020	31 st July 2019
Rate of increase in salaries	3.2%	3.6%
Future pensions increases	2.2%	2.4%
Discount rate for scheme liabilities	1.4%	2.1%
Inflation Assumption	2.2%	2.4%

Commutation of pensions to lump sums – An allowance is included for future retirements to elect to take 50% of the maximum additional tax-free cash up to HMRC limits for pre-April 2009 service and 75% of the maximum tax-free cash for post-April 2009 service.

Regional Financial Statements for the Year Ended 31st July 2020

NOTES TO THE FINANCIAL STATEMENTS for the year ended 31st July 2020

24. PENSION SCHEMES (Continued)

Life expectancy is based on the Fund's VitaCurves, with improvements in line with the CMI 2016 model with an allowance for smoothing of recent mortality experience and long term rates of 1.5% per annum for males and 1.25% per annum for females. Based on these assumptions, average future life expectancies at age 65 are summarised below:

At 31st July 2020	At 31st July 2019
Years	years
20.7	20.7
22.9	22.9
22.2	22.2
24.6	24.6
	Years 20.7 22.9 22.2

The Region and College's share of the assets in the plan at the balance sheet date and the expected rates of return were as follows. The expected rate of return is set equal to the discount rate as per FRS102 disclosure requirements.

	Estimated split of assets at 31 st July 2020 %	Region Fair Value at 31st July 2020 £'000	College Fair Value at 31 st July 2020 £'000	Estimated split of assets at 31 st July 2019 %	Region Fair Value at 31st July 2019 £'000	College Fair Value at 31st July 2019 £'000
Equity instruments	63%	51,494	42,431	65%	53,339	44,057
Debt instruments	25%	20,434	16,837	24%	19,694	16,267
Property	11%	8,991	7,408	10%	8,206	6,778
Cash	1%	817	674	1%	821	678
Total fair value of plan assets		81,736	67,350	- =	82,060	67,780
Weighted average expected long term rate of return	1.4%			2.1%		
Actual return on plan assets		(1,973)	(1,628)	= :	5,768	4,769

Regional Financial Statements for the Year Ended 31st July 2020

NOTES TO THE FINANCIAL STATEMENTS for the year ended 31st July 2020

24. PENSION SCHEMES (Continued)

The amount included in the balance sheet in respect of the defined benefit pension plan and enhanced pensions benefits is as follows:

	<u>Region</u> <u>2020</u>	<u>College</u> <u>2020</u>	<u>Region</u> <u>2019</u>	<u>College</u> <u>2019</u>
	£'000	£'000	£'000	£'000
Fair value of plan assets	81,736	67,350	82,060	67,780
Present value of plan liabilities	(116,111)	(94,831)	(97,107)	(79,455)
Present value of unfunded liabilities	(483)	(483)	(497)	(497)
Net pensions liability	(34,858)	(27,964)	(15,544)	(12,172)

Amounts recognised in the Statement of Comprehensive Income in respect of the plan are as follows:

	Region 2020 £'000	<u>College</u> <u>2020</u> £'000	Region 2019 £'000	College 2019 £'000
	1 000	1 000	1 000	1 000
Amounts included in staff costs				
Current service cost	5,462	4,267	4,182	3,280
Past service cost	117	106	1,154	916
Total	5,579	4,373	5,336	4,196
Amounts included in interest payable				
Net interest (cost)	(360)	(283)	(178)	(131)
Total	(360)	(283)	(178)	(131)
Amount recognised in Other				
Comprehensive Income				
Return on pension plan assets	(3,714)	(3,064)	3,656	3,023
Changes in demographic assumptions	-	-	3,934	3,219
Experience losses arising on defined benefit	422	342	(19)	(19)
obligations	(10.157)	(40.050)	(4= 0=0)	(40.070)
Changes in assumptions underlying the present value of plan liabilities	(12,467)	(10,253)	(15,052)	(12,372)
	(15,759)	(12,975)	(7,481)	(6,149)

Regional Financial Statements for the Year Ended 31st July 2020

NOTES TO THE FINANCIAL STATEMENTS for the year ended 31st July 2020

24. PENSION SCHEMES (Continued)

Movement in net defined benefit (liability) in scheme

	<u>Region</u> 2020	<u>College</u> <u>2020</u>	<u>Region</u> <u>2019</u>	<u>College</u> <u>2019</u>
	£'000	£'000	£'000	£'000
Net defined liability in scheme at 1 st August 2019 Movement in year:	(15,544)	(12,172)	(4,809)	(3,457)
Current and past service cost	(5,579)	(4,373)	(5,336)	(4,196)
Employer contributions	2,339	1,794	2,215	1,716
Contributions in respect of unfunded benefits	45	45	45	45
Net interest on the defined liability	(360)	(283)	(178)	(131)
Actuarial gain or loss	(15,759)	(12,975)	(7,481)	(6,149)
Net defined liability at 31 st July 2020	(34,858)	(27,964)	(15,544)	(12,172)

McCloud ruling

When the LGPS Scotland benefit structure was reformed in 2015, transitional protections were applied to certain older members close to normal retirement age. The benefits accrued from 1st April 2015 by these members are subject to an 'underpin' which means that they cannot be lower than what they would have received under the previous benefit structure. The underpin ensures that these members do not lose out from the introduction of the new scheme.

In December 2018 the Court of Appeal upheld a ruling ("McCloud/Sargeant") that similar transitional protections in the Judges' and Firefighters' Pension Schemes were unlawful on the grounds of age discrimination. The implications of the ruling are expected to apply to the LGPS (and other public service schemes) as well. The UK Government requested leave to appeal to the Supreme Court but this was denied at the end of June 2019. Therefore, LGPS Scotland benefits accrued from 2015 may need to be enhanced so that all eligible members, regardless of age, will benefit from the underpin. Alternatively, restitution may be achieved in a different way, for example by paying compensation. In either case, the clear expectation is that many more members would see an enhanced benefit rather than just those currently subject to these protections.

Quantifying the impact of the judgement at this stage is very difficult because it will depend on the compensation awarded, members' future salary increases, length of service and retirement age, and whether (and when) members withdraw from active service. Salary increases in particular can vary significantly from year to year and from member to member depending on factors such as budget restraint, job performance and career progression. The Government Actuary's Department (GAD) has estimated that the impact for the LGPS England & Wales as a whole could be to increase active member liabilities by 3.2%, based on a given set of actuarial assumptions. A full description of the data, methodology and assumptions underlying these estimates is given in GAD's paper, dated 10th June 2019.

Regional Financial Statements for the Year Ended 31st July 2020

NOTES TO THE FINANCIAL STATEMENTS for the year ended 31st July 2020

24. PENSION SCHEMES (Continued)

McCloud ruling (Continued)

In the prior year, the Strathclyde Pension Fund's actuary has adjusted GAD's estimate to better reflect local assumptions and circumstances, particularly those for employer level salary increases and Fund level withdrawal rates. The revised estimate resulted in an increase to the liabilities (shown as a past service cost within the 31st July 2019 disclosures) of £906k for New College Lanarkshire and £227k for South Lanarkshire College. No further adjustment was made for the McCloud ruling in the 31st July 2020 disclosures.

Guaranteed Minimum Pension (GMP)

Guaranteed Minimum Pension (GMP) was accrued by members of the Local Government Pension Scheme (LGPS) between 6th April 1978 and 5th April 1997. The value of GMP is inherently unequal between males and females for a number or reasons, including a higher retirement age for men and GMP accruing at a faster rate for women. However overall equality of benefits was achieved for public service schemes through the interaction between scheme pensions and the Second State Pension. The introduction of the new Single State Pension in April 2016 disrupted this arrangement and brought uncertainty over the ongoing indexation of GMPs, which could lead to inequalities between men's and women's benefits.

As an interim solution to avoid this problem, GMP rules were changed so that the responsibility for ensuring GMPs kept pace with inflation passed in full to pension schemes themselves for members reaching state pension age between 6th April 2016 and 5th April 2021. This new responsibility leads to increased costs for schemes (including the LGPS) and hence scheme employers.

The Fund's actuary has carried out calculations in order to estimate the impact that the GMP indexation changes will have on the pension fund liabilities. The estimate assumes that the permanent solution eventually agreed will be equivalent in cost to extending the interim solution to all members reaching state pension age from 6th April 2016 onwards.

The estimated impact of GMP indexation is to increase the total liabilities (which is shown as a past service cost within the 31st July 2020 disclosures) by approximately £106k for New College Lanarkshire and £11k for South Lanarkshire College.

Regional Financial Statements for the Year Ended 31st July 2020

NOTES TO THE FINANCIAL STATEMENTS for the year ended 31st July 2020

24. PENSION SCHEMES (Continued)

Asset and Liability Reconciliation

2020 2020 2019 2 £'000 £'000 £'000 £'	llege 2019 2'000
£'000 £'000 £'000 £'	
	2'000
Changes in the present value of defined hanefit	
Changes in the present value of defined benefit	
<u>obligations</u>	
Defined benefit obligations at start of period 97,604 79,952 79,500 65	5,273
Current and past service cost 5,579 4,373 5,336 4	4,196
Interest cost 2,101 1,719 2,290 1	1,877
Contributions by Scheme participants 730 564 678	526
Experience gains and losses on defined benefit obligations (422) (342) 19	19
Changes in financial assumptions 12,467 10,253 15,052 12	2,372
Changes in demographic assumptions (3,934)	,219)
Estimated benefits paid (1,465) (1,205) (1,337) (1,	,092)
Defined benefit obligations at end of period116,59495,31497,60479	9,952
Changes in fair value of plan assets	
Fair value of plan assets at start of period 82,060 67,780 74,691 61	1,816
Interest on plan assets 1,741 1,436 2,112 1	1,746
Return on plan assets (3,714) (3,064) 3,656 3	3,023
Employer contributions 2,339 1,794 2,215 1	1,716
Contributions in respect of unfunded benefits 45 45	45
Contributions by Scheme participants 730 564 678	526
Estimated benefits paid (1,420) (1,160) (1,292) (1,	,047)
Unfunded benefits paid (45) (45)	(45)
Fair value of plan assets at end of period 81,736 67,350 82,060 67	7,780

Regional Financial Statements for the Year Ended 31st July 2020

NOTES TO THE FINANCIAL STATEMENTS for the year ended 31st July 2020

25. BURSARY AND OTHER STUDENT SUPPORT FUNDS REGION

REGION					2020	<u>2019</u>
FE BURSARIES AND OTHER STUDENT SUPPORT FUNDS	FE Bursary	FE Discretionary Funding	EMA	FE/HE Childcare	Total	Total
	£'000	£'000	£'000	£'000	£'000	£'000
Balance brought forward	185	-	-	40	225	113
Grants received in period	12,399	1,321	713	2,626	17,059	15,634
College Contribution	-	-	-	-	-	14
Virements	(88)	88	-	-	-	-
Repaid to SFC as clawback	(46)	-	-		(46)	(308)
Disbursements in support of students	(11,075)	(1,409)	(713)	(2,263)	(15,460)	(15,227)
Funds retained by Colleges	(137)	-	-	(40)	(177)	-
Balance carried forward	1,238	-	-	363	1,601	226
Represented by:						
Repayable to Funding Council as clawback	1,238	-	-	363	1,601	49
Retained by Colleges for students	-	-	-	-	-	177
	1,238	-	-	363	1,601	226
FUNDS RECEIVED FROM STUDEN AWARDS AGENCY FOR SCOTLAN		<u>20</u>	<u>)20</u>	<u>2019</u>		
		UE Ta	4-1	Total		

FUNDS RECEIVED FROM STUDENT		<u>2020</u>	<u>2019</u>
AWARDS AGENCY FOR SCOTLAND (SAAS)			
	HE	Total	Total
	Discretionary		
	Fund		
	£'000	£'000	£'000
Balance brought forward	47	47	-
Grants received in period	507	507	509
College contribution to funds	19	19	16
Disbursement in support of students	(505)	(505)	(478)
Repaid to SAAS	(47)	(47)	-
Virements	-	-	-
Balance carried forward	21	21	47
Represented by:			
Repayable to Funding Council/SAAS as clawback	-	-	47
Retained by Colleges for students	21	21	-
	21	21	47
•			

These funds with the exception of FE and HE Childcare, represent grants made available which are solely for the students, with the College acting only as paying agent. The grants and related disbursements are therefore excluded from the Consolidated Statement of Comprehensive Income and Expenditure.

Regional Financial Statements for the Year Ended 31st July 2020

NOTES TO THE FINANCIAL STATEMENTS for the year ended 31st July 2020

25. BURSARY AND OTHER STUDENT SUPPORT FUNDS COLLEGE (Continued) COLLEGE

FE BURSARIES AND					<u>2020</u>	<u>2019</u>
OTHER STUDENT SUPPORT	FE	FE	EMA	FE/HE	Total	Total
FUNDS	Bursary	Discretionary		Childcare		
		Funding				
	£'000	£'000	£'000	£'000	£'000	£'000
Balance brought forward	137	-	-	40	177	2
Grants received in period	9,717	416	609	2,083	12,825	11,359
College contribution to funds						
Virements	(88)	88	-	-	-	-
Disbursement in	(8,751)	(504)	(609)	(1,720)	(11,584)	(11,184)
support of students						
Funds retained by Colleges	(137)	-	-	(40)	(177)	-
Balance carried forward	878	-	-	363	1,241	177
Danwacantod h.v.						
Represented by:	878			363	1,241	
Repayable to Funding Council as clawback	0/0	-	-	303	1,241	-
Retained by College for	_	_	_	_	_	177
students	-	-	-	-	-	1//
	878	-		363	1,241	177

FUNDS RECEIVED FROM STUDENT AWARDS AGENCY FOR SCOTLAND (SAAS)	HE Discretionary Funding	<u>2020</u> Total	<u>2019</u> Total
	£'000	£'000	£'000
Balance brought forward	47	47	-
Grants received in period College contribution to funds	341	341	352 -
Disbursement in support of students	(320)	(320)	(305)
Repaid to SAAS Virements	(47) -	(47) -	-
Balance carried forward	21	21	47
Represented by:			
Repayable to SAAS	-	-	47
Retained by College for students	21	21	-
	21	21	47

As a result of closure from March due to COVID-19 the College retains higher funds at 31st July 2020 than would normally be expected. This has resulted in significantly lower childcare and travel costs.

Regional Financial Statements for the Year Ended 31st July 2020

NOTES TO THE FINANCIAL STATEMENTS for the year ended 31st July 2020

26. ACCOUNTING ESTIMATES AND JUDGEMENTS

In the application of the accounting policies, which are described in note 1, the Board of Management are required to make judgements, estimates and assumptions about the carrying amounts of assets and liabilities that are not readily apparent from other sources. The estimates and associated assumptions are based on historical experience and other factors that are considered to be relevant. Actual results may differ from these estimates. The estimates and underlying assumptions are reviewed on an ongoing basis. Revisions to accounting estimates are recognised in the period in which the estimate is revised if the revision affects only that period or in the period of the revision and future periods if the revision affects both current and future periods.

The following are the critical judgements and estimates that the Board of Management have made in the process of applying the accounting policies and that have the most significant effect on the amounts recognised in the financial statements.

Defined benefit pension scheme (note 24). The Colleges have obligations to pay pension benefits to certain employees. The cost of these benefits and the present value of the obligation depend on a number of factors, including; life expectancy, salary increases, asset valuations and the discount rate on corporate bonds. The Board of Management estimates these factors with guidance from SFC and advice from Hymans Robertson in determining the net pension obligation in the balance sheet. The assumptions reflect historical experience and current trends.

The Colleges participate in the Strathclyde Pension Fund (SPF). SPF's property portfolio valuation as at 31st March 2020 includes a 'material valuation uncertainty' clause. The response to COVID-19 meant that property valuers were faced with an unprecedented set of circumstances on which to base a judgement. As at the valuation date, they considered that less weight could be attached to previous market evidence for comparison purposes to inform opinions of value. Their valuations are therefore reported on the basis of 'material valuation uncertainty' as per the "RICS Valuation - Global Standards effective from 31st January 2020". Consequently, less certainty, and a higher degree of caution, should be attached to their valuation than would normally be the case. For the avoidance of doubt, this does not mean that the valuation cannot be relied upon. Rather, the material uncertainty clause is used to be clear and transparent with all parties that, in the current extraordinary circumstances, less certainty can be attached to the valuation than would otherwise be the case. The College estimates that its share of pension fund assets that are subject to a 'material valuation uncertainty' could be material to the financial statements.

New College Lanarkshire properties were revalued by Ryden at 31st August 2020 (note 11). The outbreak of the Novel Coronavirus (COVID-19), declared by the World Health Organisation as a "Global Pandemic" on the 11th March 2020, has impacted many aspects of daily life and the global economy – with some real estate markets experiencing significantly lower levels of transactional activity and liquidity. As at the valuation date, there is a shortage of market evidence for comparison purposes, to inform opinions of value. The valuation is therefore reported as being subject to 'material valuation uncertainty' as per the "RICS Valuation – Global Standards effective from 31st January 2020". Consequently, less certainty – and a higher degree of caution – should be attached to the valuation than would normally be the case. For the avoidance of doubt, the inclusion of the 'material valuation uncertainty' declaration above does not mean that the valuation cannot be relied upon. Rather, the declaration has been included to ensure transparency of the fact that – in the current extraordinary circumstances – less certainty can be attached to the valuation than would otherwise be the case. The material uncertainty clause is to serve as a precaution and does not invalidate the valuation.

Regional Financial Statements for the Year Ended 31st July 2020

NOTES TO THE FINANCIAL STATEMENTS for the year ended 31st July 2020

27. ADJUSTED OPERATING POSITION ON A CENTRAL GOVERNMENT ACCOUNTING BASIS

	Region 2020 £'000	<u>College</u> <u>2020</u> £'000	Restated Region 2019 £'000	Restated College 2019 £'000
(Deficit) before other gains and losses (FE/HE SORP basis) for academic year	(5,036)	(4,523)	(1,179)	(1,316)
Add: Depreciation budget for Government funded assets (net of deferred capital grant) for academic year	974	863	974	863
Operating surplus (deficit) on Central Government accounting basis for academic year	(4,062)	(3,660)	(205)	(453)

Following reclassification, incorporated Colleges received a non-cash budget to cover depreciation but this additional budget is not recognised under the FE/HE SORP accounting rules. Colleges may show a deficit equivalent to net deprecation as a result of having to meet Government accounting rules and the requirement to spend the entire cash allocation.

Under the FE/HE SORP, the Region recorded an operating deficit of £5,036k for the year ended 31st July 2020. After adjusting for the non-cash allocation provided under Government rules, the Region shows an "adjusted" deficit of £4,062k on a Central Government accounting basis. Although this would suggest that the Region is operating beyond its funding allocation, the key accepted metric for Audit Scotland and the Scottish Funding Council is the Underlying Operating Position, which as per below is reporting a surplus.

The above surplus differs from the Underlying Operating Position surplus of £337k shown in the Financial Performance section at the front of these accounts, which adjusts for the actual depreciation less deferred capital grants as well as for non-cash pension adjustments, Transformation Funding and any non-government capital grants, in line with Scottish Funding Council guidance.

28. PRIOR YEAR ADJUSTMENT

New College Lanarkshire land and buildings were revalued in 2018. However, the correct treatment of irrecoverable VAT was not recognised, contrary to professional advice given at that time.

When the 2020 full revaluation was carried out, it was recognised that the amounts included within the 2018 revaluation were exclusive of VAT. As New College Lanarkshire is partially exempt from VAT, the revalued amount in 2018 should have been inclusive of VAT at a rate 20%. As such, the land and buildings should have a higher value reflected in the accounts for the 2018 valuation.

The impact of the VAT omission on valuation caused an understatement of net assets reported at 31st July 2018 of £19.1m and at 31st July 2019 £18.6m after the deduction of depreciation charge.

Regional Financial Statements for the Year Ended 31st July 2020

NOTES TO THE FINANCIAL STATEMENTS for the year ended 31st July 2020

The impact of this on prior year figures is as follows:

REGION	2017/18 Previously reported	Adjustment	2017/18 Restated	2018/19 Previously reported	Adjustment	2018/19 Restated
	£'000	£'000	£'000	£'000	£'000	£'000
Depreciation & Amortisation	(4,076)	-	(4,076)	(4,166)	(554)	(4,720)
Total Expenditure Deficit before Other	(72,559)	-	(72,559)	(76,080)	(554)	(76,634)
Gains/Losses Unrealised surplus on revaluation of land and	(2,401)	-	(2,401)	(625)	(554)	(1,179)
buildings Total Comprehensive Income	10,433	19,146	29,579	-	-	-
for the year	22,764	19,146	41,910	(8,106)	(554)	(8,660)
Represented by: Restricted comprehensive income for the year	-	-	-	-	-	-
Unrestricted comprehensive income for the year	22,764	19,146	41,910	(8,106)	(554)	(8,660)
Land & Buildings	98,759	19,146	117,905	96,242	18,592	114,834
Total Fixed Assets Total Assets Less Current	134,759	19,146	153,905	132,288	18,592	150,880
Liabilities Net Assets Including Pension	129,596	19,146	148,742	133,375	18,592	151,967
Liability	39,448	19,146	58,594	31,341	18,592	49,932
Income and Expenditure Reserve Excluding Pension						
Reserve	23,109	-	23,109	25,740	-	25,740
Revaluation Reserve	21,144	19,146	40,290	21,142	18,592	39,734
Total Reserves	39,448	19,146	58,594	31,341	18,592	49,932

Regional Financial Statements for the Year Ended 31st July 2020

NOTES TO THE FINANCIAL STATEMENTS for the year ended 31st July 2020

COLLEGE	2017/18 Previously reported	Adjustment	2017/18 Restated	2018/19 Previously reported	Adjustment	2018/19 Restated
_	£'000	£'000	£'000	£'000	£'000	£'000
Depreciation & Amortisation	(3,098)	-	(3,098)	(3,164)	(554)	(3,718)
Total Expenditure Deficit before Other	(54,621)	-	(54,621)	(56,168)	(554)	(56,722)
Gains/Losses Unrealised surplus on revaluation of land and	(2,498)	-	(2,498)	(762)	(554)	(1,316)
buildings Total Comprehensive Income	8,638	19,146	27,784	-	-	-
for the year	18,703	19,146	37,849	(6,911)	(554)	(7,465)
Represented by: Restricted comprehensive income for the year	-	-	-	-	-	-
Unrestricted comprehensive income for the year	28,783	19,146	47,929	(6,911)	(554)	(7,465)
Land & Buildings	98,759	19,146	117,905	96,242	18,592	114,834
Total Fixed Assets Total Assets Less Current	99,589	19,146	118,735	96,751	18,592	115,343
Liabilities Net Assets Including Pension	94,542	19,146	113,688	97,018	18,592	115,610
Liability	28,783	19,146	47,929	21,871	18,592	40,462
Income and Expenditure Reserve Excluding Pension						
Reserve	18,381	-	18,381	20,184	-	20,184
Revaluation Reserve	13,855	19,146	33,001	13,855	18,592	32,447
Total Reserves	28,783	19,146	47,929	21,871	18,592	40,462

The 2018-19 comparatives in these accounts have been restated to take account of these adjustments. The 2020 valuation has been reflected in the 2019-20 figures at the VAT inclusive amount.

Regional Financial Statements for the Year Ended 31st July 2020

NOTES TO THE FINANCIAL STATEMENTS for the year ended 31st July 2020

Appendix One

2019-20 Accounts direction for Scotland's Colleges

- 1 It is the Scottish Funding Council's direction that institutions¹ comply with the 2019 Statement of Recommended Practice: Accounting for Further and Higher Education (SORP) in preparing their annual report and accounts².
- 2 Institutions must comply with the accounts direction in the preparation of their annual report and accounts in accordance with the Financial Memorandum with the Scottish Funding Council (SFC) or the Regional Strategic Body (RSB) (for assigned colleges).
- Incorporated colleges and Glasgow Colleges' Regional Board are also required to comply with the Government Financial Reporting Manual 2019-20 (FReM) where applicable.
- 4 Incorporated colleges and Glasgow Colleges' Regional Board are reminded that they must send two copies of their annual report and accounts to the Auditor General for Scotland by 31st December 2020.
- The annual report and accounts should be signed by the Chief Executive Officer/Executive Director and by the Chair, or one other member of the governing body.
- Incorporated colleges and Glasgow Colleges' Regional Board should reproduce this Direction as an appendix to the annual report and accounts.

Scottish Funding Council 17th July 2020

¹ The term "institutions" includes colleges and Glasgow Colleges' Regional Board.

Glasgow Colleges' Regional Board's accounts are prepared on a consolidated basis, incorporating the results of City of Glasgow College, Glasgow Clyde College and Glasgow Kelvin College. New College Lanarkshire's accounts are also prepared on a consolidated basis, incorporating the results of South Lanarkshire College.

NEW COLLEGE LANARKSHIRE

COATBRIDGE CAMPUS

Kildonan Street, Coatbridge ML5 3LS

CUMBERNAULD CAMPUS

Town Centre, Cumbernauld G67 IHU

HAMILTON CAMPUS

58 Castle Street, Hamilton ML3 6BU

KIRKINTILLOCH CAMPUS

50 Southbank Road, Kirkintilloch G66 1NH

MOTHERWELL CAMPUS

1 Enterprise Way Motherwell ML1 2TX

BROADWOOD CAMPUS

Broadwood Stadium, 1 Ardgoil Drive, Cumbernauld G68 9NE

www.nclanarkshire.ac.uk



South Lanarkshire College

College Way, East Kilbride G75 ONE

www.south-lanarkshire-college.ac.uk









